. •s. •s. •s.

### Essex County - Continued

	1.550	x Count	y - Continued	
Fifteenth District	Francis Bevilacqua of Haverhill Democrat	Peter P. Caza of Haverhill Republican	Eighteenth District	Nicholas J. Buglione of Methuen Democrat
HAVERHILL: Ward 3, Precinct 1 Ward 5, Precinct 1 S, S, A S, S, A Ward 7, Precinct 1 Totals Totals	230 475 1056 399 821 703 664 1208 812 1024	67 110 305 85 308 320 248 505 333 545	Methuen: Precinct 1 " 3 " 5 " 7 " 8 9 Totals	1699 1743 1585 1743 1724 1720 10264
Sixteenth	7392 1	2826	Nineteenth District	Timothy A. Bassett of Lynn Democrat
District HAVERHILL: Ward 1 Ward 2 Ward 4, Precinct 1	2200 001 David J. Swartz 01 Haverhill Democrat	J. Bradford Brooks of Haverhill Republican	LYNN: Ward 2. Precinct 1 " 2 " 2 " 2 " 3 Ward 3. Precinct 4 " 3 " 6 " 3 " 6 " 3 " 7 " 3 " 8 " 3 " 9 " 3 " 10 " 10	1350 1038 866 588 466 476 633 617 377 587 851
Ward 6, Precinct 1 " 6, " 2 " 6, " 3 " 6, " 4 " 6, " 4 " 6, " 5 Merrimac Totals	1075 442 477 909 1077 584 1192 7332	5015 203 159 302 431 334 716 3627	Totals Twentieth District	Thomas W. McGee of Lynn Democrat
Seventeenth District	A. David Rodham of Lynnfield Republican	John J. McGivney of Lynnfield Democrat	LYNN: Ward 4, Precinct 4 "5, "2 "5, "3 "5, "4 "5, "4 "5, "6 "5, "7 "5, "7 "5, "8 "5,	119 114 369 531 401 750 570
Lynnfield: Precinct 1 North Reading: Precinct 1 , 1 , 2 , 3 , 4 Totals	2727 1895 808 700 841 770 7741	788 937 463 653 675 419 3935	"5, "6 "5, "7 "6, "2 "6, "3 "6, "3 "6, "4 "6, "7 "6, "9 Totals	371 318 340' 356 527 345 498 480 788 6877


Essex County - Continued

		,			
Twenty-First District	Robert G. Phelan of Lynn Democrat	Twenty-Fourth District	Witfred P. Beauchesne of Methuen Democrat	Ralph A. Barbagallo, Jr. of Lawrence	Ronald A. Burba**
LYNN: Ward 3, Precinct 1 "3, "2 "4, "2 "4, "2 "4, "3 "4, "3 "4, "3 "4, "3 "4, "5 "4, "6 "4, "6 "4, "6 "4, "7 "4, "6 Nahant Swampscott: Precinct 3 Totals	633 567 759 425 291 170 300 372 373 1670 785 765 7679	LAWRENCE: Ward 2, Precinct 1 "2"2" Ward 3, Precinct 1 "3"4, Precinct 1 Ward 4, Precinct 1 "4"5, Precinct 1 "5, " 2 "5, " 4 "5, " 5 "5, " 6 "5, " 7 "5, " 8 Methuen: Precinct 4 Totals ** Sticker Candidate	129 179 75 289 182 370 271 388 166 273 363 361 221 847 4114	228 232 34 177 72 103 204 216 277 362 124 340 117 708 3194	24 700 19 86 51 64 118 192 232 217 81 169 57 390 1770
Twenty-Second District Untrop LYNN:	John V. Sordillo of Lynn Republican	Twenty-Fifth District		Gerard A. Guilmette of Lawrence Democrat	Dennis J. Mungo of Lawrence Independent
Ward 1, Precinct 1         959           " " 2         793           " 1, " 3         818           " 1, " 4         1037           Ward 6, Precinct 6         825           Ward 7, Precinct 1         2253           " 7, " 2         550           " 7, " 3         980           " 7, " 3         987           Totals         7967	393 392 301 439 180 74 189 117 188 273 2546	LAWRENCE: Ward 6, Precinct 1 , 6, 2 , 6, 3 , 6, 4 , 6, 4 , 6, 7 , 6, 7 , 7 , 6, 7 , 7 , 6, 8 , 7 , 7 , 6, 7 , 9 , 6, 7 , 7 , 6, 7 , 7 , 6, 7 , 7 , 7 , 6, 7 , 7 , 7 , 6, 7 , 7 , 7 , 7 , 7 , 6, 7 , 7 , 7 , 7 , 7 , 7 , 6, 7 , 7 , 7 , 7 , 7 , 6, 7 , 7 , 7 , 7 , 7 , 7 , 6, 7 , 7 , 7 , 7 , 7 , 6, 7 , 7 , 7 , 7 , 7 , 6, 7 , 7 , 7 , 7 , 7 , 7 , 7 , 6, 7 , 7 , 7 , 7 , 7 , 7 , 7 , 7		678 421 504 653 731 770 702 1278 1100 702 7539	211 98 156 215 270 295 245 504 357 207 2558
Twenty-Third District LAWRENCE: Ward L Precinct 4	Arthur M. Khoury of Lawrence Democrat	Twenty-Sixth District		Joseph N. Hermann of North Andover Democrat	John W. Saltman of North Andover Republican
Ward 1, Previnct 4         Ward 2, Previnct 3         "2," 5         Ward 3, Previnct 3         "3," 4         Ward 4, Previnct 2         "4," 4         Methuen:         Previnct 2         Totals	674 533 540 569 324 375 333 435 267 1100 1628 7607	LAWRENCE: Ward 1, Precinct 1 1, 2 1, 3 1, 3 North Andover: Precinct 1 2 3 3 3 Totals		535 181 651 470 1056 1154 1324 1425 1325 8121	128 44 173 114 302 364 234 986 825 3170

#### Essex County --- Continued

Twenty-Seventh District	Gerald M. Cohen of Andover Democrat	Twenty-Seventh District Continued	Gerald M. Cohen of Andover Democrat
Andover: Precinct 1 "2"	1542 852 1681	" 4 " 5 " 6 Totals	2718 1037 2611 10441


Franklin County



#### Hampden County

		lampuen		
First District	John B. Perry of Monson Democrat	Joseph J. Zaher of Hampden Independent	Fourth District	John F. Coffey of W. Springfield Democrat
Brimfield Hampden Monson: Precinct A "" Palmer: Precinct A "" D Wales Totals	603 649 995 1256 1554 556 438 315 6366	370 1322 320 443 866 246 188 122 3877	West Springfield: Precinct 1 " 2 " 4 " 6 " 7 " 8 Totals	604 625 784 1053 1056 1467 1406 6995
Second District		Iris K. Holland of Longmeadow Republican	Fifth District Montgomery WESTFIELD: Ward I. Precinct A	Peter A. Velis of Westfield Republican
	· · · · · · · · · · · · · · · · · · ·	1185 1106 626 1577 1630 1096 1403 1875 10498	Montgomery WEST FIELD: Ward I, Precinct A " I, " B ward 2 Ward 2 Ward 3, Precinct A Southampton Totals	1568 1241 1036 1314 1182 1416 9169
	onnelly	uinn	Sixth District	Garreth J. Lynch of Westfield Democrat
Third District	Edward W. Connelly of Agawam Republican	William M. Quinn of Agawam Democrat	Blandford Chester Granville Huntington Russell Southwick: Precinct 1	407 441 474 599 586 1250
Agawam: Precinct 1 " 2 " 3 " 4 " 5 " 6 Totals	1056 1043 755 873 1153 1052 5932	544 746 633 665 688 603 3879	Precinct 1 2 Tolland WESTFIELD: Ward 4, Precinct A 4, B Ward 5, Precinct B Totals	1313 114 1050 1529 1385 1145 10293

Hampden County -- Continued



Hampden County --- Continued

Thirteenth District	Raymond A. Jordan, Jr. of Springfield Democrat	Alfred Varelas of Springfield Republican	Sixteenth District	Richard P. Roche of Springfield Democrat
SPRINGFIELD: Ward 4, Precinct B " 4, " C " 4, " E " 4, " F Ward 5, Precinct A " 5, " C " 5, " C	107 321 211 202 247 208 404 352 239 450 646 3387	14 25 145 11 26 39 23 67 92 253 402 1097	East Longmeadow:         Precinct 1         SPRINGFIELD:         Ward 7, Precinct E         "7, " F         "7, " G         "7, " H         "7, " J         "7, " K         Totals	873 1219 714 828 862 1098 672 719 695 7680
Fourteenth District SPRINGFIELD:	James L. Grimaldi of Springfield Democrat	Leonard Cox, Jr. of Springfield Republican	Seventeenth District	Richard H. Demers of Chicopee Democrat
Ward 3, Precinct A         "3," F         "3," F         "3," G         "3," H         Ward 6, Precinct H         Ward 7, Precinct A         "7," B         "7," B         "7," B         "7," H         Totals	269 154 146 318 337 177 105 276 285 317 472 375 487 3718	88 41 76 154 103 50 43 135 86 75 167 137 210 1365	CHICOPEE: Ward 3, Precinct C Ward 7, Precinct A 7, " C Ward 8, Precinct B Ward 9, Precinct A 9, " B HOLYOKE: Ward 1, Precinct A 1, " B Ward 2, Precinct A " 1, " C Ward 2, Precinct A " 2, " B 	919 476 591 1294 1087 1238 224 139 66 118 151
Fifteenth District		Anthony M. Scibelli of Springfield Democrat	Totals	114 110 6527
" 3, " D		254 146 326 178 268	Eighteenth Light District Concept Democratic	Dana Clark Cutter of Chicopee Independent
Ward 6, Precinct A "6, "B "6, "C "6, "D "6, "E		470 481 595 272 338 441 857 436 5062	CHICOPEE:         451           Ward 1, Precinct A         451           "1," B         360           "1," C         503           Ward 6, Precinct A         406           "6," B         636           Ward 8, Precinct A         624           Ward 9, Precinct C         624           Ward 9, Precinct C         3602	346 386 518 316 471 468 641 3146

Hampden County --- Concluded

Nineteenth District	Kenneth M. Lemanski of Chicopee Democrat	Joseph Garczynski, Jr.**	Twentieth District	William D. Mullins of Ludlow Democrat	Steve T. Chmura**
CHICOPEE:	 -		CHICOPEE:		
Ward 2, Precinct A	450	318	Ward 6, Precinct C	709	—
"2, " B	407	250	Ludlow:		
"2, " C	275	197	Precinct 1	1144	20
Ward 3, Precinct A	268	307	2	1030	138
"3, "В	530	336	" 3	1579	125
Ward 4, Precinct A	473	415	" 4	1361	148
'' 4, '' B	488	333	" 5	1404	115
"4, "C	863	558	Palmer:		
Ward 5, Precinct A	879	424	Precinct C	1287	
"5, "В	556	339	Totals	8514	546
"5, "C	485	226	**Sticker Candidate		
Ward 8, Precinct C	505	359			
Totals	6179	4062			

Hampshire County

First District	William P. Nagle, Jr. of Northampton Democrat	Second District	William A. Carey of Easthampton Democrat
Hadley NORTHAMPTON:	1754	Easthampton: Precinct 1	1359
Ward 1. Precinct A	681	" 2	2192
2, D	935	<b>3</b>	1399 564
Ward 3, Precinct A	822 690	" 4A	732
Ward 4, Precinct A	738	Hatfield	1338
"4. " B	704	NORTHAMPTON:	
Ward 5, Precinct A	937	Ward 1 Precinct B	911
J, D	611	Ward 2, Precinct A	698 590
Ward 6, Precinct A	627	Ward 7, Precinct B Westhampton	373
" 6, " B Ward 7, Precinct A	709 880	Williamsburg:	515
Totals	10088	Precinct A	473
		" B	421
		Totals	11050

### Hampshire County - Concluded

Third District	James R. Nolen of Ware Democrat	Fourth District	James G. Collins of Amherst Democrat
Belchertown: Precinct A Granby South Hadley: Precinct A-1 Precinct A Precinct A Totals	1787 272 1845 708 1640 1647 1784 9683	Amherst:           Precinct 1           "2"           "3"           "4"           "5"           "6"           "7"           South Hadley:           Precinct B           "C"           "D           Totals	881 887 1167 1054 1199 1377 1147 1193 1335 1689 11929

Middlesex County

First District		Michael J. Lombardi of Cambridge Democrat	Thomas H. D. Mahoney District Definicials Definicials	Tadhg Sweeney of Cambridge Republican
CAMBRIDGE: Ward 1, Precinct 1 "1, "2 "1, "3 "1, "4 "1, "5 Ward 2, Precinct 1 "2, "2, "3	· · · · · · · · · · · · · · · · · · ·	553 755 553 534 608 371 389 455	"8,"3         505           "8,"4         333           "8,"5         682           Ward 10, Precinct 1         367           "10,"2         363           "10,"3         476           "10,"4         744           Totals         7543	342 135 328 177 127 165 277 3814
", 2, ", 4 Ward 3, Preçinct 1 ", 3, Preçinct 1 ", 6, ", 2 Totals	D, Mahoney dge	246 381 375 440 523 6183	Third District	Charles F. Flaherty, Jr. of Cambridge Democrat
District	Thomas H. D. of Cambridg Democrat	Tadhg Sweeney of Cambridge Republican	Belmont: Precinct 7 CAMBRIDGE: Ward 9, Precinct 1 " 9, " 3	1353 2073 524 467 379
CAMBRIDGE: Ward 6, Precinct 1 "7, "2 "7, "3 "7, "4 "7, "4 "7, "4 "7, "4 Ward 8, Precinct 1 "8, "2	771 580 474 440 530 533 388 357	221 245 221 292 321 261 461 241	"       3"       4         "       9       5         Ward 10, Precinct 5       5         Ward 11, Precinct 1       1         "       11, "       2         "       11, "       3         "       11, "       4         "       11, "       5         Totals       "       11, "	463 1012 662 519 530 840 564 722 10108

Middlesex County -- Continued

Fourth District			John J. Toomey of Cambridge Democrat	Edward M. Bane of Cambridge Independent	Joseph L. Carson of Cambridge Independent	Saundra Graham of Cambridge Independent
CAMBRIDGE: Ward 2, Precinct 5 ************************************			257 456 276 286 240 209 241 211 293 405 317 367 317 367 311 404 262 224 4759	15 8 14 14 11 11 12 11 19 7 6 12 6 11 7 7 7 171	6 14 6 2 11 6 7 5 8 8 9 15 42 5 28 25 28 2 6 202	483 179 355 375 482 537 556 565 565 265 265 265 265 300 250 388 370 486 541 6527
Fifth District	William A. Pickett of Somerville Democrat	Seventh District				Marie E. Howe of Somerville Democrat
Arlington: Precinct 1 " 3 SOMERVILLE: Ward 6, Precinct 2 " 6, " 5 " 7, " 1 " 7, " 2 " 7, " 4 Totals	783 1070 894 711 611 522 768 731 1161 7251	SOMERVILLE: Ward I. Precin "1, ", " "1, ", " Ward 2, Precin "2, " Ward 3, Precin Ward 4, Precin "4, " "5, " "1000 - 1000	4 5 ct 1 6 ct 1			489 431 493 585 416 237 426 653 653 653 653 455 711 5528
Sixth District	Vincent J. Piro of Somerville Democrat	Eighth District				Mary E. Fantasia of Somerville Democrat
SOMERVILLE: Ward 4, Precinct 3 4, 75 Ward 5, Precinct 1 5, 4 Ward 6, Precinct 1 4, 75 Ward 6, Precinct 1 Ward 6, Precinct 1 Ward 7, Precinct 3 Totals	766 751 795 687 728 618 711 600 762 855 7273	SOMERVILLE: Ward 2, Precin " 2 " " 2 " Ward 3, Precin " 3, " " 3, " Ward 5, Precin " 5, " Totals	3 4 5	×		544 315 592 602 658 644 673 550 619 656 691 6544

# Middlesex County - Continued

Ninth District	John F. Cusack of Arlington Democrat	Helen S. Patterson of Arlington Independent	Twelfth District		Robert A. Manzelli of Watertown Republican	Robert L. Nardone of Watertown Democrat
Artington: Precinct 2 "6 "8 "10 "12 "12 "14 "16 "20 Totals	858 902 875 971 1067 921 872 1017 793 8276	280 312 413 386 317 330 335 329 251 2953	" 8A " 8B " 9		856 814 355 283 747 898 770 4723	695 783 519 346 959 893 850 5045
Tenth District		Elcanor M. Campobasso of Arlington Democrat	Thirteenth District	Salvatore Ciccarelli of Watertown Democrat	George T. Zevitas of Watertown Independent	Richard M. McGrath**
Artington:           Precinct 5           " 9           " 11           " 13           " 15           " 17           " 19           " 21           Totals		1057 1114 1130 1169 922 1143 889 1127 1072 9623	Belmont: Precinct 5 Watertown: Precinct 1 "2 2 "3 3 "4 4 Totals	570 553 929 830 747 790 797 5216	505 647 378 348 486 620 439 3423	218 256 128 153 197 118 189 1259
Eleventh District	Marvin C. Gilkie of Waltham Republican	Joseph T. Maguire of Waltham Democrat	Fourteenth District	Donald J. Manning of Waltham Democrat	Markham H. Lyons of Waltham Republican	Peter G. Trombley of Waltham Independent
Belmont: Precinct 1 ; 2 ; 3 WALTHAM: Wald 3, Precinct 1 ; 3, 2 Totals	715 1020 786 394 558 406 3879	1177 1093 1164 964 1790 983 7171	WALTHAM: Ward 1, Precinct 1 2 Ward 2, Precinct 1 2 Ward 4, Precinct 1 2 Ward 4, Precinct 1 2 Ward 6, Precinct 1 6, 2 Totals	585 523 771 436 815 443 722 556 4851	83 131 180 145 313 171 98 115 1236	627 726 591 374 708 323 340 336 4025

### Middlesex County - Continued

Fifteenth District	William F. Stanley of Waltham Democrat	David Reilly of Waltham Independent	Martin P. Sheehan of Waltham Independent	Eighteenth District	David J. Mofenson of Newton Democrat	Robert Wayne Snyder of Newton Republican
WALTHAM: Ward 5, Precinct 1 "5, " 2, 2 Ward 7, Precinct 1 "7, " 5, " 2 Ward 8, Precinct 1 Ward 8, Precinct 1 "9, " 2 Totals	896 401 531 892 634 888 544 586 5372	367 132 299 432 172 142 129 124 1797	124 73 120 169 54 63 70 49 722	Needham: Precinct H NEWTON: Ward 4, Precinct 2 Ward 5, Precinct 1 "5, "4 Ward 6, Precinct 2 "6, "3 Ward 8, Precinct 3 "4 Ward 8, Precinct 3 "5, "4 Ward 8, Precinct 3 "5, "4 "5, "4 Ward 8, Precinct 3 "5, "4 "5, "4 "5, "4 "5, "5, "4 "5, "5, "5, "5, "5, "5, "5, "5, "5, "5,	848 534 1153 847 944 740 1380 528 1110 8084	704 259 321 299 315 217 367 168 286 2936
Sixteenth District		A. Joseph DeNucci of Newton Democrat	George E. Withington of Newton Republican	Nineleen1h District	Lois G. Pines of Newton Democrat	Howard U. Passman of Newton Republican
NEWTON: Ward 2, Precinct 4 "3, "2 "3, "3 "3, "3 "3, "4 Ward 4, Precinct 1 "4, "3 Totals	· · · · · · · · · · · · · · · · · · ·	1065 795 922 928 1282 745 1000 1063 7800	462 289 590 215 285 369 699 374 3283	NEWTON: Ward 6, Precinct 3 4 Ward 6, Precinct 1 4 Ward 7, Precinct 1 7 7 Ward 8, Precinct 1 Ward 8, Precinct 1 7 Totals	1083 1005 883 749 1124 720 1126 1029 7719	515 347 381 439 473 277 497 670 3599
Seventeenth District	Peter F. Harrington of Newton Democrat	A. Jefferson Cornell of Newton Republican	Patricia N. Ciccone of Newton Independent	Twentieth District		John R. Granara of Medford Democrat
NEWTON: Ward 1, Precinct 1 1, '' 2 '' 1, '' 2 '' 1, '' 2 '' 4 Ward 2, Precinct 1 '' 2, '' 2 Ward 7, Precinct 2 Totals	847 737 657 586 763 773 395 1036 5794	208 274 244 118 396 439 142 401 2222	309 136 162 284 221 176 132 166 1586	MEDFORD: Ward 3, Precinct 3 Ward 4, Precinct 2 Ward 5, Precinct 3 Ward 5, Precinct 1 		1080 1120 724 669 792 915 853 1158 654 7965


Middlesex County --- Continued

Twenty-First District	Angelo Marotta of Medford Democrat	Robert W. Collins of Medford Independent	Philip Sean Daly of Medford Independent	Twenty-Fourth District			Michael J. DeVito of Everett Democrat
MALDEN: Ward 3, Precinct 2 Ward 4, Precinct 1 MEDFORD: Ward 2, Precinct 3 " 2, Precinct 1 " 3, " 4 " 3, " 4 " 3, " 5 Ward 4, Precinct 1 Totals	589 617 604 650 708 816 1082 567 6232	116 125 66 104 69 86 117 88 59 830	300 502 391 316 200 324 564 441 330 3368	EVERETT: Ward 4, Precinct 1 4, 2 7, 4, 2 7, 5, 2 7, 5, 2 7, 7, 2 8, 2 7, 1 8, 2 7, 2 7, 2 7, 2 7, 2 7, 2 7, 2 7, 2 7		· · · · · · · · · · · · · · · · · · ·	814 744 733 852 663 770 651 631 737 623 7218
Twenty-Second District		Robert M. Penta of Medford Independent	Michael J. McGlynn of Medford Democrat	Twenty-Fifth District			Edwin C. Lucey of Malden Democrat
MEDFORD: Ward 1, Precinct 1 " 1, " 2 Ward 2, Precinct 2 Ward 5, Precinct 3 " 5, " 5 Ward 7, Precinct 2 Totals		471 502 424 325 470 444 458 445 491 895 4925	405 449 527 388 660 511 496 369 683 612 5100	MALDEN: Ward 5, Precinct 1 "5," 2 "5," 3 "5," 4 Ward 6, Precinct 1 "6," 3 Ward 8, Precinct 2 Totals		· · · · · · · · · · · · · · · · · · ·	615 670 1046 1087 873 752 675 1032 1434 8184
Twenty-Third District			George Keverian of Everett Democrat	Twenty-Sixth District	John C. McNeil of Malden Democrat	Raymond A. Bongiovi of Malden Independent	John F. Kelliher of Malden Independent
EVERETT: Ward 1, Precinct 1 "1, "3 Ward 2, Precinct 1 "2, "3 Ward 3, Precinct 1 "3, "2 "3, "3 Ward 6, Precinct 3 Totals			769 751 612 720 693 763 797 781 850 636 7372	MALDEN: Ward I, Precinct I Ward 2, Precinct I Ward 3, Precinct I Ward 4, Precinct I Ward 4, Precinct I Ward 4, Precinct I Ward 7, Precinct I Totals	505 790 737 1097 551 1187 739 378 547 856 7387	52 87 52 119 50 45 34 37 32 67 575	112 175 168 165 88 230 126 106 88 99 1357

Votes for State Representative --- Continued

	Middlesex Co	unty Continued	-
Twenty-Seventh District	Sherman W. Saltmarsh, Jr. Republican	Thirtieth District	Paul E. Means of Stoneham Democrat R. Paul Rotondi R. Stoneham Republican
Winchester: Precinct 1 7 7 7 6 7 7 8 Totals	1136 1020 1225 1154 1124 1124 947 9000	MELROSE: Ward 1, Precinct 1 10, 1, 2 Stoneham: Precinct 1 2, 3 3, 4 3, 4 5, 5 Totals	485 369 572 388 955 490 1036 597 1092 639 1106 746 1158 657 6404 3886
Twenty-Eighth District MELROSE:	William G. Robinson of Metrose Republican	Thirty-First District	Anthony Michael Gallugi of Wakefield Democrat John J. McSulty Republican
MELROSE: Ward 2, Precinct 1 Ward 4, Precinct 1 Ward 5, Precinct 2 Ward 6, Precinct 2 Ward 6, Precinct 1 Ward 7, Precinct 1 7, 7, 3 Totals	610 829 710 537 1039 1089 566 797 614 807 511 8109	Wakefield: Precinct 1 "2" 3 "4 "5 Totals	2184 1043 1570 1158 2127 1158 1252 760 1041 422 8174 4505
Twenty-Ninth District	William G. Shaughnessy of Woburn Democrat	Thirty-Second District	Nils L. Nordberg of Reading Republican
MELROSE: Ward 3, Precinct 1 Ward 5, Precinct 1 Stoneham: Precinct 6 WOBURN: Ward 2, Precinct 1 "2" Ward 4 Ward 5 Totals	563 590 662 1308 874 844 1541 1221 7603	Reading: Precinct 1 " 2 " 3 " 4 " 5 " 6 " 7 " 8 Totals	1203 1151 1159 1255 1107 1281 1362 1230 9708

Middlesex County -- Continued



### Middlesex County -- Continued

		1		
Thirty-Ninth District	Michael J. Rea, Jr. of Billerica Democrat Doroty M. Winn of Billerica Independent	Forty-Second District	Nickolas Lambros of Dracut Democrat Sheila M. Richardson of Dracut Republican	Raymond N. Clermont of Dracut Independent
Billerica: Precinct 1 * 2 * 3 * 4 * 5 * 6 * 8 * 8 * 8 * 13 Totals	557         424           594         331           1004         279           604         342           655         309           474         275           691         350           688         194           766         385           6033         2889	Dracut: Precinct 1 2 3 4 5 Tyngsborough Totals	1233         428           1353         433           1613         724           600         208           837         258           956         659           6592         2710	310 319 520 229 294 473 2145
Fortieth District	Genevra R. Counihan of Concord Democrat Mary Jane McGlennon of Concord Republican	Forty-Third District Chelmsford: Precinct 1		Bruce N. Freeman of Chelmsford Republican
Carlisle Concord: Precinct 1 " 2 " 4 " 5 " 5 Sudbury: Precinct 1 Totals	E CA         E Ca           836         821           706         726           873         689           726         533           714         755           649         799           5981         5499	" 3		1415 1463 1101 926 913 1452 1280 9791
Forty-First District	of Texksbury Id Texksbury Independent Frank A. Antonelli Of Texksbury Democrat	Forty-Fourth District		Leo J. Farley, Jr. of Lowell Democrat
Tewksbury: Precinct 1 , 2 , 3 Totals	2425 1306 1924 1105 2389 926 6738 3337	" 1, " 4 Ward 5, Precinct 2 " 5, " 4 Ward 9, Precinct 1 " 9, " 2 " 9, " 3 Totals		780 941 611 807 528 8830

Middlesex County - Continued

Forty-Fifth District Chelmsford: Precinct 2 LOWELL: Ward 6 Precinct 1		Philip L. Shea of Lowell Democrat	Forty-Eighth District	William Charles Mullin of Maynard Democrat	John H. Loring of Acton Republican
Ward 6, Precinct 1 "6, " 2 6, " 3 "6, " 4 "6, " 5 Ward 8, Precinct 2 " 8, " 4 Totals	ly in the second s	919 832 483 757 944 756 1255 1298 8941	Acton: Precinct 1 "2 "3 Maynard: Precinct 1 "2 "3 Maynard: Precinct 1 "4 Totals	1300 913 957 681 794 783 627 6055	2036 1307 1713 427 444 430 351 6708
Forty-Sixth District	Robert B. Kennedy of Lowell Democrat	Anna F. Martin of Lowell Independent			
LOWELL: Ward 2, Precinct 2	435 120 520 252 482 413 458 455	152 52 231 75 152 156 165 253 353 153 275 220 61 224	Forty-Ninth District	Felix R. Perrault of Westford Democrat	Paul J. Tiernan of Littleton Independent
Ward 4, Precinct 3 Ward 5, Precinct 1 Ward 7, Precinct 1 "7," 2 "7," 3 "7," 4 Ward 8, Precinct 1 Totals	435 586 552 418 535 408 280 600 6514	253 353 153 275 220 61 224 2707	Ayer Littleton: Precinct 1 "2 Westford: Precinct 1 "2 "3 "4	1501 692 642 970 1080 1013 1062	604 941 901 647 277 440 332
Forty-Seventh District		Edward A. LeLacheur of Lowell Democrat	Totals	 6960	4142
Chelmsford: Precinct 4		573 847 435 235 630	Fiftieth District	Bruce E. Wetherbee of Pepperell Democrat	John D. Shattuck of Pepperell Republican
" 4, " 4, " 4, " 4, " 4, " 4, " 4, " 4,		630 1054 320 354 386 258 547 279 973 818 7709	Ashby Dunstable Groton Perperell: Precinct A "B Shirley Townsend Totals	602 394 1575 951 945 1178 1569 7214	460 333 993 573 364 413 778 3914