. •s. •s. •s. Hampden County --- Concluded

Nineteenth District	Kenneth M. Lemanski of Chicopee Democrat	Joseph Garczynski, Jr.**	Twentieth District	William D. Mullins of Ludlow Democrat	Steve T. Chmura**
CHICOPEE:	 -		CHICOPEE:		
Ward 2, Precinct A	450	318	Ward 6, Precinct C	709	—
"2, " B	407	250	Ludlow:		
"2, " C	275	197	Precinct 1	1144	20
Ward 3, Precinct A	268	307	2	1030	138
"3, "В	530	336	" 3	1579	125
Ward 4, Precinct A	473	415	" 4	1361	148
'' 4, '' B	488	333	" 5	1404	115
"4, "C	863	558	Palmer:		
Ward 5, Precinct A	879	424	Precinct C	1287	
"5, "В	556	339	Totals	8514	546
"5, "C	485	226	**Sticker Candidate		
Ward 8, Precinct C	505	359			
Totals	6179	4062			

Hampshire County

First District	William P. Nagle, Jr. of Northampton Democrat	Second District	William A. Carey of Easthampton Democrat
Hadley NORTHAMPTON:	1754	Easthampton: Precinct 1	1359
Ward 1. Precinct A	681	" 2	2192
2, D	935	3	1399 564
Ward 3, Precinct A	822 690	" 4A	732
Ward 4, Precinct A	738	Hatfield	1338
"4. " B	704	NORTHAMPTON:	
Ward 5, Precinct A	937	Ward 1 Precinct B	911
J, D	611	Ward 2, Precinct A	698 590
Ward 6, Precinct A	627	Ward 7, Precinct B Westhampton	373
" 6, " B Ward 7, Precinct A	709 880	Williamsburg:	515
Totals	10088	Precinct A	473
		" B	421
		Totals	11050

Hampshire County - Concluded

Third District	James R. Nolen of Ware Democrat	Fourth District	James G. Collins of Amherst Democrat
Belchertown: Precinct A Granby South Hadley: Precinct A-1 Precinct A Precinct A Totals	1787 272 1845 708 1640 1647 1784 9683	Amherst: Precinct 1 "2" "3" "4" "5" "6" "7" South Hadley: Precinct B "C" "D Totals	881 887 1167 1054 1199 1377 1147 1193 1335 1689 11929

Middlesex County

First District		Michael J. Lombardi of Cambridge Democrat	Thomas H. D. Mahoney District Definicials Definicials	Tadhg Sweeney of Cambridge Republican
CAMBRIDGE: Ward 1, Precinct 1 "1, "2 "1, "3 "1, "4 "1, "5 Ward 2, Precinct 1 "2, "2, "3	· · · · · · · · · · · · · · · · · · ·	553 755 553 534 608 371 389 455	"8,"3 505 "8,"4 333 "8,"5 682 Ward 10, Precinct 1 367 "10,"2 363 "10,"3 476 "10,"4 744 Totals 7543	342 135 328 177 127 165 277 3814
", 2, ", 4 Ward 3, Preçinct 1 ", 3, Preçinct 1 ", 6, ", 2 Totals	D, Mahoney dge	246 381 375 440 523 6183	Third District	Charles F. Flaherty, Jr. of Cambridge Democrat
District	Thomas H. D. of Cambridg Democrat	Tadhg Sweeney of Cambridge Republican	Belmont: Precinct 7 CAMBRIDGE: Ward 9, Precinct 1 " 9, " 3	1353 2073 524 467 379
CAMBRIDGE: Ward 6, Precinct 1 "7, "2 "7, "3 "7, "4 "7, "4 "7, "4 "7, "4 Ward 8, Precinct 1 "8, "2	771 580 474 440 530 533 388 357	221 245 221 292 321 261 461 241	" 3" 4 " 9 5 Ward 10, Precinct 5 5 Ward 11, Precinct 1 1 " 11, " 2 " 11, " 3 " 11, " 4 " 11, " 5 Totals " 5	463 1012 662 519 530 840 564 722 10108

Fourth District			John J. Toomey of Cambridge Democrat	Edward M. Bane of Cambridge Independent	Joseph L. Carson of Cambridge Independent	Saundra Graham of Cambridge Independent
CAMBRIDGE: Ward 2, Precinct 5 ************************************			257 456 276 286 240 209 241 211 293 405 317 367 317 367 311 404 262 224 4759	15 8 14 14 11 11 12 11 19 7 6 12 6 11 7 7 7 171	6 14 6 2 11 6 7 5 8 8 9 15 42 5 28 25 28 2 6 202	483 179 355 375 482 537 556 565 565 265 265 265 265 300 250 388 370 486 541 6527
Fifth District	William A. Pickett of Somerville Democrat	Seventh District				Marie E. Howe of Somerville Democrat
Arlington: Precinct 1 " 3 SOMERVILLE: Ward 6, Precinct 2 " 6, " 5 " 7, " 1 " 7, " 2 " 7, " 4 Totals	783 1070 894 711 611 522 768 731 1161 7251	SOMERVILLE: Ward I. Precin "1, ", " "1, ", " Ward 2, Precin "2, " Ward 3, Precin Ward 4, Precin "4, " "5, " "1000 - 1000	4 5 ct 1 6 ct 1			489 431 493 585 416 237 426 653 653 653 653 455 711 5528
Sixth District	Vincent J. Piro of Somerville Democrat	Eighth District				Mary E. Fantasia of Somerville Democrat
SOMERVILLE: Ward 4, Precinct 3 4, 75 Ward 5, Precinct 1 5, 4 Ward 6, Precinct 1 4, 75 Ward 6, Precinct 1 Ward 6, Precinct 1 Ward 7, Precinct 3 Totals	766 751 795 687 728 618 711 600 762 855 7273	SOMERVILLE: Ward 2, Precin " 2 " " 2 " Ward 3, Precin " 3, " " 3, " Ward 5, Precin " 5, " Totals	3 4 5	×		544 315 592 602 658 644 673 550 619 656 691 6544


Ninth District	John F. Cusack of Arlington Democrat	Helen S. Patterson of Arlington Independent	Twelfth District		Robert A. Manzelli of Watertown Republican	Robert L. Nardone of Watertown Democrat
Artington: Precinct 2 "6 "8 "10 "12 "12 "14 "16 "20 Totals	858 902 875 971 1067 921 872 1017 793 8276	280 312 413 386 317 330 335 329 251 2953	" 8A " 8B " 9		856 814 355 283 747 898 770 4723	695 783 519 346 959 893 850 5045
Tenth District		Elcanor M. Campobasso of Arlington Democrat	Thirteenth District	Salvatore Ciccarelli of Watertown Democrat	George T. Zevitas of Watertown Independent	Richard M. McGrath**
Artington: Precinct 5 " 9 " 11 " 13 " 15 " 17 " 19 " 21 Totals		1057 1114 1130 1169 922 1143 889 1127 1072 9623	Belmont: Preçinct 5 Watertown: Precinct 1 "2 2 "3 3 "4 4 Totals	570 553 929 830 747 790 797 5216	505 647 378 348 486 620 439 3423	218 256 128 153 197 118 189 1259
Eleventh District	Marvin C. Gilkie of Waltham Republican	Joseph T. Maguire of Waltham Democrat	Fourteenth District	Donald J. Manning of Waltham Democrat	Markham H. Lyons of Waltham Republican	Peter G. Trombley of Waltham Independent
Belmont: Precinct 1 ; 2 ; 3 WALTHAM: Wald 3, Precinct 1 ; 3, 2 Totals	715 1020 786 394 558 406 3879	1177 1093 1164 964 1790 983 7171	WALTHAM: Ward 1, Precinct 1 2 Ward 2, Precinct 1 2 Ward 4, Precinct 1 2 Ward 4, Precinct 1 2 Ward 6, Precinct 1 6, 2 Totals	585 523 771 436 815 443 722 556 4851	83 131 180 145 313 171 98 115 1236	627 726 591 374 708 323 340 336 4025

Fifteenth District	William F. Stanley of Waltham Democrat	David Reilly of Waltham Independent	Martin P. Sheehan of Waltham Independent	Eighteenth District	David J. Mofenson of Newton Democrat	Robert Wayne Snyder of Newton Republican
WALTHAM: Ward 5, Precinct 1 "5, " 2 2 Ward 7, Precinct 1 "7, " 5, " 2 Ward 8, Precinct 1 Ward 8, Precinct 1 "9, " 2 Totals	896 401 531 892 634 888 544 586 5372	367 132 299 432 172 142 129 124 1797	124 73 120 169 54 63 70 49 722	Needham: Precinct H NEWTON: Ward 4, Precinct 2 Ward 5, Precinct 1 "5, "4 Ward 6, Precinct 2 "6, "3 Ward 8, Precinct 3 "4 Ward 8, Precinct 3 "5, "4 Ward 8, Precinct 3 "5, "4 "5, "4 Ward 8, Precinct 3 "5, "4 "5, "4 "5, "4 "5, "5, "4 "5, "5, "5, "5, "5, "5, "5, "5, "5, "5,	848 534 1153 847 944 740 1380 528 1110 8084	704 259 321 299 315 217 367 168 286 2936
Sixteenth District		A. Joseph DeNucci of Newton Democrat	George E. Withington of Newton Republican	Nineleen1h District	Lois G. Pines of Newton Democrat	Howard U. Passman of Newton Republican
NEWTON: Ward 2, Precinct 4 "3, "2 "3, "3 "3, "3 "3, "4 Ward 4, Precinct 1 "4, "3 Totals	· · · · · · · · · · · · · · · · · · ·	1065 795 922 928 1282 745 1000 1063 7800	462 289 590 215 285 369 699 374 3283	NEWTON: Ward 6, Precinct 3 4 Ward 6, Precinct 1 4 Ward 7, Precinct 1 7 7 Ward 8, Precinct 1 Ward 8, Precinct 1 7 Totals	1083 1005 883 749 1124 720 1126 1029 7719	515 347 381 439 473 277 497 670 3599
Seventeenth District	Peter F. Harrington of Newton Democrat	A. Jefferson Cornell of Newton Republican	Patricia N. Ciccone of Newton Independent	Twentieth District		John R. Granara of Medford Democrat
NEWTON: Ward 1, Precinct 1 1, '' 2 '' 1, '' 2 '' 1, '' 2 '' 4 Ward 2, Precinct 1 '' 2, '' 2 Ward 7, Precinct 2 Totals	847 737 657 586 763 773 395 1036 5794	208 274 244 118 396 439 142 401 2222	309 136 162 284 221 176 132 166 1586	MEDFORD: Ward 3, Precinct 3 Ward 4, Precinct 2 Ward 5, Precinct 3 Ward 5, Precinct 1 		1080 1120 724 669 792 915 853 1158 654 7965

Twenty-First District	Angelo Marotta of Medford Democrat	Robert W. Collins of Medford Independent	Philip Sean Daly of Medford Independent	Twenty-Fourth District			Michael J. DeVito of Everett Democrat
MALDEN: Ward 3, Precinct 2 Ward 4, Precinct 1 MEDFORD: Ward 2, Precinct 3 " 2, Precinct 1 " 3, " 4 " 3, " 4 " 3, " 5 Ward 4, Precinct 1 Totals	589 617 604 650 708 816 1082 567 6232	116 125 66 104 69 86 117 88 59 830	300 502 391 316 200 324 564 441 330 3368	EVERETT: Ward 4, Precinct 1 4, 2 7, 4, 2 7, 5, 2 7, 5, 2 7, 7, 2 8, 2 7, 1 8, 2 7, 2 7, 2 7, 2 7, 2 7, 2 7, 2 7, 2 7		· · · · · · · · · · · · · · · · · · ·	814 744 733 852 663 770 651 631 737 623 7218
Twenty-Second District		Robert M. Penta of Medford Independent	Michael J. McGlynn of Medford Democrat	Twenty-Fifth District			Edwin C. Lucey of Malden Democrat
MEDFORD: Ward 1, Precinct 1 " 1, " 2 Ward 2, Precinct 2 Ward 5, Precinct 3 " 5, " 5 Ward 7, Precinct 2 Totals		471 502 424 325 470 444 458 445 491 895 4925	405 449 527 388 660 511 496 369 683 612 5100	MALDEN: Ward 5, Precinct 1 "5," 2 "5," 3 "5," 4 Ward 6, Precinct 1 "6," 3 Ward 8, Precinct 2 Totals		· · · · · · · · · · · · · · · · · · ·	615 670 1046 1087 873 752 675 1032 1434 8184
Twenty-Third District			George Keverian of Everett Democrat	Twenty-Sixth District	John C. McNeil of Malden Democrat	Raymond A. Bongiovi of Malden Independent	John F. Kelliher of Malden Independent
EVERETT: Ward 1, Precinct 1 "1, "3 Ward 2, Precinct 1 "2, "3 Ward 3, Precinct 1 "3, "2 "3, "3 Ward 6, Precinct 3 Totals			769 751 612 720 693 763 797 781 850 636 7372	MALDEN: Ward I, Precinct I Ward 2, Precinct I Ward 3, Precinct I Ward 4, Precinct I Ward 4, Precinct I Ward 4, Precinct I Ward 7, Precinct I Totals	505 790 737 1097 551 1187 739 378 547 856 7387	52 87 52 119 50 45 34 37 32 67 575	112 175 168 165 88 230 126 106 88 99 1357


Votes for State Representative --- Continued

	Middlesex Cou	inty Continued	
Twenty-Seventh District	Sherman W. Saltmarsh, Jr. of Winchester Republican	Thirtieth District	Paul E. Means of Stoneham Democrat R. Paul Rotondi R. Orsoneham Republican
Winchester: Precinct 1 "3 "4 "5 "6 "7 "8 Totals	1136 1020 1255 1154 1124 1124 947 9000	MELROSE : Ward 1, Precinct 1 Stoneham: Precinct 1 ; 2 ; 3 ; 4 ; 5 Totals	485 369 572 388 955 490 1036 597 1092 639 1106 746 1158 657 6404 3886
Twenty-Eighth District MELROSE :	William G. Robinson of Melrose Republican	Thirty-First District	Anthony Michael Gallugi of Wakeneid Democratic John J. McSuity of Wakeneid Republican
Ward 2, Precinct 1 Ward 2, Precinct 1 Ward 4, Precinct 1 Ward 5, Precinct 2 Ward 6, Precinct 1 Ward 7, Precinct 1 Ward 7, Precinct 1 Ward 7, Precinct 1 Ward 7, Ward 7	610 829 710 537 1039 1089 566 797 614 807 511 8109	Wakefield: Precinct 1 "2" 3" 4" 5 Totals	2184 1043 1570 1128 2127 1158 1252 760 1041 422 8174 4505
Twenty-Ninth District	William G. Shaughnessy of Woburn Democrat	Thirty-Second District	Nils L. Nordberg of Reading Republican
MELROSE: Ward 3, Precinct 1 "3, "2 Ward 5, Precinct 1 Stoneham: Precinct 6 WOBURN: Ward 2, Precinct 1 "2 Ward 4 Ward 5 Totals	563 590 662 1308 874 844 1541 1221 7603	Reading: Precinct 1 " 3 " 4 " 5 " 6 " 7 " 8 Totals	1203 1151 1151 1255 1107 1281 1362 1230 9708





		1		
Thirty-Ninth District	Michael J. Rea, Jr. of Billerica Democrat Doroty M. Winn of Billerica Independent	Forty-Second District	Nickolas Lambros of Dracut Democrat Sheila Richardson of Dracut Republican	Raymond N. Clermont of Dracut Independent
Billerica: Precinct 1 * 2 * 3 * 4 * 5 * 6 * 8 * 8 * 8 * 13 Totals	557 424 594 331 1004 279 604 342 655 309 474 275 691 350 688 194 766 385 6033 2889	Dracut: Precinct 1 2 3 4 5 Tyngsborough Totals	1233 428 1353 433 1613 724 600 208 837 258 956 659 6592 2710	310 319 520 229 294 473 2145
Fortieth District	Genevra R. Counihan of Concord Democrat Mary Jane McGlennon of Concord Republican	Forty-Third District Chelmsford: Precinct 1		Bruce N. Freeman of Chelmsford Republican
Carlisle Concord: Precinct 1 " 2 " 4 " 5 " 5 Sudbury: Precinct 1 Totals	E CA E Ca 836 821 706 726 873 689 726 533 714 755 649 799 5981 5499	" 3 " 6 " 9 " 10 " 12		1415 1463 1101 926 913 1452 1280 9791
Forty-First District	of Texksbury Id Texksbury Independent Frank A. Antonelli Of Texksbury Democrat	Forty-Fourth District		Leo J. Farley, Jr. of Lowell Democrat
Tewksbury: Precinct 1 , 2 , 3 Totals	2425 1306 1924 1105 2389 926 6738 3337	" 1, " 4 Ward 5, Precinct 2 " 5, " 3 " 5, " 4 Ward 9, Precinct 1 " 9, " 2 " 9, " 3 Totals		780 941 611 807 528 8830

Forty-Fifth District Chelmsford: Precinct 2 LOWELL: Ward 6 Precinct 1		Philip L. Shea of Lowell Democrat	Forty-Eighth District	William Charles Mullin of Maynard Democrat	John H. Loring of Acton Republican
Ward 6, Precinct 1 "6, " 2 6, " 3 "6, " 4 "6, " 5 Ward 8, Precinct 2 " 8, " 4 Totals	ly in the second s	919 832 483 757 944 756 1255 1298 8941	Acton: Precinct 1 "2 "3 Maynard: Precinct 1 "2 "3 Maynard: Precinct 1 "4 Totals	1300 913 957 681 794 783 627 6055	2036 1307 1713 427 444 430 351 6708
Forty-Sixth District	Robert B. Kennedy of Lowell Democrat	Anna F. Martin of Lowell Independent			
LOWELL: Ward 2, Precinct 2	435 120 520 252 482 413 458 455	152 52 231 75 152 156 165 253 353 153 275 220 61 224	Forty-Ninth District	Felix R. Perrault of Westford Democrat	Paul J. Tiernan of Littleton Independent
Ward 4, Precinct 3 Ward 5, Precinct 1 Ward 7, Precinct 1 "7," 2 "7," 3 "7," 4 Ward 8, Precinct 1 Totals	435 586 552 418 535 408 280 600 6514	253 353 153 275 220 61 224 2707	Ayer Littleton: Precinct 1 "2 Westford: Precinct 1 "2 "3 "4	1501 692 642 970 1080 1013 1062	604 941 901 647 277 440 332
Forty-Seventh District		Edward A. LeLacheur of Lowell Democrat	Totals	 6960	4142
Chelmsford: Precinct 4		573 847 435 235 630	Fiftieth District	Bruce E. Wetherbee of Pepperell Democrat	John D. Shattuck of Pepperell Republican
" 4, " 4, " 4, " 4, " 4, " 4, " 4, " 4,		630 1054 320 354 386 258 547 279 973 818 7709	Ashby Dunstable Groton Perperell: Precinct A "B Shirley Townsend Totals	602 394 1575 951 945 1178 1569 7214	460 333 993 573 364 413 778 3914

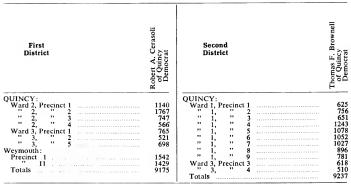


Middlesex County - Continued









Norfolk County - Continued

Third District	Michael W. Morrissey of Quincy Democrat	Jens E. Thornton of Quincy Republican	Alley E. McInnis, Jr. of Quincy Independent	Fourth District	James A. Sheets of Quincy Democrat
QUINCY: Ward 5, Precinct 4 5, '' 5 Ward 6, Precinct 2 Ward 6, Precinct 2 Ward 1, Precinct 3 '' 1, '' 4 '' 1, '' 6 '' 1, '' 7 '' Totals	620 707 576 584 579 814 889 1010 760 406 6945	131 91 102 72 64 92 94 206 96 41 989	66 64 59 64 56 85 62 291 85 25 857	QUINCY: Ward 4, Precinct 1 , 4, 2 , 4, 3 Ward 5, Precinct 1 , 5, 2 , 5, 3 , 5, 6 , 7, 7 Ward 6, Precinct 8 Ward 6, Precinct 8 Totals	1025 869 1299 1007 872 838 1007 1212 881 733 547 10290

Fifth District Weymouth: Precinct 4		Mark Fitzsimmons of Weymouth Democrat	Kenneth W. Heger, Jr. of Weymouth Independent	Milton I. Sobol of Weymouth Independent	Wilbur G. Tirrell of Weymouth Independent
Precinct 4	293	1567	207	62	450
" 5	287	1154	140	60	392
" 7 · · · · · · · · · · · · · · · ·	331	1574	194	69	374
	363	1403	151	120	649
	186	994	87	25	222
Totals	1460	6692	779	336	2087

Sixth District	Robert B. Ambler of Weymouth Democrat	Seventh District	Elizabeth N. Metayer of Braintree Democrat
Weymouth: Precinct 2 " 3	1467 1336 1388 2370 1124 7685	Braintree: Precinct 1 " 3 " 4 " 5 " 6 " 7 " 8 " 11 Totals	1148 1158 1206 1232 1420 1536 1385 1206 10291

Norfolk County - Continued

Eighth District	Andrew H. Card, Jr. of Holbrook Republican	Frank w. McGaughey of Holbrook Democrat	Twelfth District			John B. Galvin of Canton Democrat	Albert J. Norton of Canton Republican
Braintree: Precinct 2 "9 "10 "12 Holbrook:	723 1136 1254 1224	309 532 487 329	Canton: Precinct 1 "2" "3" Randolph:	· · ·		1631 1542 1038 1435	697 769 1026 861
Precinct 1	927 887 866 955	467 416 459 429	Precinct 4 Totals			1564 7210	658 4011
" 4 Totals Ninth District	955 7972	M. Joseph Manning of Milton Democrat	Thirteenth District		Robert F. X. Casey of Dedham Democrat	Deborah R. Cochran of Dedham Republican	Paul Hayward of Dedham Independent
Milton: Precinct 1 "2 4 "5A "5B "6 "7 Totals	 	of .w 1773 1439 1285 1616	Dedham: Precinct 1 " 3 " 4 " 5 " 6 Totals		555 1283 1218 1832 749 5637	1185 568 1009 1153 364 4279	144 173 227 404 110 1058
Tenth		1362 2027 1435 10937	Fourteenth District			Robert F. Larkin, Jr. of Needham Democrat	E. Loretta Reynolds of Needham Republican
District Randolph: Precinct 1 "2" 3 "5" "5	 Joseph J. Semensi of Randolph Democrat	Alexander E. Blair of Randolph Independent				1022 1167 977 749 669 669 605 842 6700	479 749 1041 1154 581 560 621 701 5886
" 6 Totals . Eleventh District	8014	Paul M. Goulston of Stoughton Democrat	Fifteenth District			David J. Daly of Wellesley Democrat	Royall H. Switzler of Wellesley Republican
Stoughton: Precinct 1 "2" 3 "4 "5" 6 Totals		1274 1083 1189 1359 1032 2066 8003	" F " G			483 431 1004 380 283 884 910 908 5283	555 882 1062 931 868 958 943 977 7176

Norfolk County - Continued

		JIK COUII		
Sixteenth District	Charles W. Long of Dover Republican	Scott F. McDermott of Westwood Democrat	Winteenth District Democration	Deborah Webber Segal of Sharon Republican
Dover Needham: Precinct D Westwood: Precinct Precinct 3 Totals	2127 1099 1196 1035 1352 6809	522 746 937 1509 1343 5057	Foxborough: 1075 Precinct 1 1075 2 1041 Sharon: 1086 Precinct 1 1308 2 1305 3 143 1308 3 143 3 4 1279 Totals	405 290 395 463 486 373 381 2793
Seventeenth District		Gregory W. Sullivan of Norwood Democrat	Twentieth District	James Segel of Brookline Democrat
Norwood: Precinct A "B" "E" "E" Totals		2126 2214 2366 1883 1738 10327	Brookline: Precinct 7 " 10 " 12 " 13 " 14 " 15 " 16 Totals	1157 1178 1151 1196 1113 1344 1484 8623
Eighteenth District	Alan Paul Danovitch of Walpole Republican	Francis H. Woodward of Walpole Democrat	Twenty-First District	John A. Businger of Brookline Democrat
Norwood: Precinct C Walpole: Precinct 1 " 2 " 3 " 4 " 5 " 7 Totals	1048 604 602 497 553 549 503 507 4863	1446 610 715 598 989 687 739 734 6518	Brookline: Precinct 1	900 1174 1216 1061 1168 1182 1097 7798

Norfolk County — Concluded

Twenty-Second District	Philip Frank Filosa of Wrentham Democrat	Bradford H. Johnson of Mansfield Republican	Twenty-Third District Continued	Donat J. Laplante of Bellingham Democrat	Rozalia Hidy of Medway Republican
Foxborough: Precinct 4	846	733	Blackstone: Precinct 2	458	289
Mansfield: Precinct 1	843	1002	Medway: Precinct 1	682	964
Plainville	965 1417	714 993	Totals	946 5787	992 4397
Wrentham: Precinct 1	690	327			
Totals 2	1121 5882	577 4346			
Twenty-Third District	onat J. Laplante of Bellingham Democrat	Rozalia Hidy of Medway Republican	Twenty-Fourth District	Charles F. McNally of Franklin Democrat	Grace L. Rosa of Franklin Republican
	Donat J of Be Demc	Rozali of M Rept	Franklin: Precinct 1 "2"	841 953 921	692 717 534
Bellingham: Precinct 1	1616	1063	" <u>4</u> " <u>5</u>	860 704 1075	553 568 1094
$\frac{2}{3}$	500 1585	411 678	Norfolk	1075 5354	4158

Plymouth County

First District	William J. Robinson of Hull Republican	Caroline J. Stouffer of Hingham Democrat	George J. Buttrick of Hinghatt Independent	Second District	William J. Flynn, Jr. of Hanover Democrat
Hingham: Precinct 1	386 464 438	707 625 567 588	467 574 470 746	Hanover: Precinct 1	1290 1318 1316
Hull: Precinct 1	652 453	731	300	Precinct 4	1253 1064
", 2 3 Totals	508 447 3348	777 671 4666	352 322 3231	Rockland: Precinct 2 Totals	2178 8419