. •s. •s. •s.

Middlesex County - Continued

Fifteenth District	William F. Stanley of Waltham Democrat	David Reilly of Waltham Independent	Martin P. Sheehan of Waltham Independent	Eighteenth District	David J. Mofenson of Newton Democrat	Robert Wayne Snyder of Newton Republican
WALTHAM: Ward 5, Precinct 1 "5, " 2 2 Ward 7, Precinct 1 "7, " 5, " 2 Ward 8, Precinct 1 Ward 8, Precinct 1 "9, " 2 Totals	896 401 531 892 634 888 544 586 5372	367 132 299 432 172 142 129 124 1797	124 73 120 169 54 63 70 49 722	Needham: Precinct H NEWTON: Ward 4, Precinct 2 Ward 5, Precinct 1 "5, "4 Ward 6, Precinct 2 "6, "3 Ward 8, Precinct 3 "4 Ward 8, Precinct 3 "5, "4 Ward 8, Precinct 3 "5, "4 "5, "4 Ward 8, Precinct 3 "5, "4 "5, "4 Ward 8, Precinct 3 "5, "4 "5, "4 "5, "4 "5, "5, "4 "5, "5, "5, "5, "5, "5, "5, "5, "5, "5,	848 534 1153 847 944 740 1380 528 1110 8084	704 259 321 299 315 217 367 168 286 2936
Sixteenth District		A. Joseph DeNucci of Newton Democrat	George E. Withington of Newton Republican	Nineleen1h District	Lois G. Pines of Newton Democrat	Howard U. Passman of Newton Republican
NEWTON: Ward 2, Precinct 4 "3, "2 "3, "3 "3, "3 "3, "4 Ward 4, Precinct 1 "4, "3 Totals	· · · · · · · · · · · · · · · · · · ·	1065 795 922 928 1282 745 1000 1063 7800	462 289 590 215 285 369 699 374 3283	NEWTON: Ward 6, Precinct 3 4 Ward 6, Precinct 1 4 Ward 7, Precinct 1 7 7 Ward 8, Precinct 1 Ward 8, Precinct 1 7 Totals	1083 1005 883 749 1124 720 1126 1029 7719	515 347 381 439 473 277 497 670 3599
Seventeenth District	Peter F. Harrington of Newton Democrat	A. Jefferson Cornell of Newton Republican	Patricia N. Ciccone of Newton Independent	Twentieth District		John R. Granara of Medford Democrat
NEWTON: Ward 1, Precinct 1 1, '' 2 '' 1, '' 2 '' 1, '' 2 '' 4 Ward 2, Precinct 1 '' 2, '' 2 Ward 7, Precinct 2 Totals	847 737 657 586 763 773 395 1036 5794	208 274 244 118 396 439 142 401 2222	309 136 162 284 221 176 132 166 1586	MEDFORD: Ward 3, Precinct 3 Ward 4, Precinct 2 Ward 5, Precinct 3 Ward 5, Precinct 1 		1080 1120 724 669 792 915 853 1158 654 7965


Middlesex County --- Continued

Twenty-First District	Angelo Marotta of Medford Democrat	Robert W. Collins of Medford Independent	Philip Sean Daly of Medford Independent	Twenty-Fourth District			Michael J. DeVito of Everett Democrat
MALDEN: Ward 3, Precinct 2 Ward 4, Precinct 1 MEDFORD: Ward 2, Precinct 3 " 2, Precinct 1 " 3, " 4 " 3, " 4 " 3, " 5 Ward 4, Precinct 1 Totals	589 617 604 650 708 816 1082 567 6232	116 125 66 104 69 86 117 88 59 830	300 502 391 316 200 324 564 441 330 3368	EVERETT: Ward 4, Precinct 1 4, 2 7, 4, 2 7, 5, 2 7, 5, 2 7, 7, 2 8, 2 7, 1 8, 2 7, 2 7, 2 7, 2 7, 2 7, 2 7, 2 7, 2 7		· · · · · · · · · · · · · · · · · · ·	814 744 733 852 663 770 651 631 737 623 7218
Twenty-Second District		Robert M. Penta of Medford Independent	Michael J. McGlynn of Medford Democrat	Twenty-Fifth District			Edwin C. Lucey of Malden Democrat
MEDFORD: Ward 1, Precinct 1 " 1, " 2 Ward 2, Precinct 2 Ward 5, Precinct 3 " 5, " 5 Ward 7, Precinct 2 Totals		471 502 424 325 470 444 458 445 491 895 4925	405 449 527 388 660 511 496 369 683 612 5100	MALDEN: Ward 5, Precinct 1 "5," 2 "5," 3 "5," 4 Ward 6, Precinct 1 "6," 3 Ward 8, Precinct 2 Totals	ан 	· · · · · · · · · · · · · · · · · · ·	615 670 1046 1087 873 752 675 1032 1434 8184
Twenty-Third District			George Keverian of Everett Democrat	Twenty-Sixth District	John C. McNeil of Malden Democrat	Raymond A. Bongiovi of Malden Independent	John F. Kelliher of Malden Independent
EVERETT: Ward 1, Precinct 1 "1, "3 Ward 2, Precinct 1 "2, "3 Ward 3, Precinct 1 "3, "2 "3, "3 Ward 6, Precinct 3 Totals			769 751 612 720 693 763 797 781 850 636 7372	MALDEN: Ward I, Precinct I Ward 2, Precinct I Ward 3, Precinct I Ward 4, Precinct I Ward 4, Precinct I Ward 4, Precinct I Ward 7, Precinct I Totals	505 790 737 1097 551 1187 739 378 547 856 7387	52 87 52 119 50 45 34 37 32 67 575	112 175 168 165 88 230 126 106 88 99 1357

Votes for State Representative --- Continued

	Middlesex Cou	inty Continued	
Twenty-Seventh District	Sherman W. Saltmarsh, Jr. of Winchester Republican	Thirtieth District	Paul E. Means of Stoneham Democrat R. Paul Rotondi R. Orsoneham Republican
Winchester: Precinct 1 "3 "4 "5 "6 "7 "8 Totals	1136 1020 1255 1154 1124 1124 947 9000	MELROSE : Ward 1, Precinct 1 Stoneham: Precinct 1 ; 2 ; 3 ; 4 ; 5 Totals	485 369 572 388 955 490 1036 597 1092 639 1106 746 1158 657 6404 3886
Twenty-Eighth District MELROSE :	William G. Robinson of Melrose Republican	Thirty-First District	Anthony Michael Gallugi of Wakeneid Democratic John J. McSuity of Wakeneid Republican
Ward 2, Precinct 1 Ward 2, Precinct 1 Ward 4, Precinct 1 Ward 5, Precinct 2 Ward 6, Precinct 1 Ward 7, Precinct 1 Ward 7, Precinct 1 Ward 7, Precinct 1 Ward 7, Ward 7	610 829 710 537 1039 1089 566 797 614 807 511 8109	Wakefield: Precinct 1 "2" 3" 4" 5 Totals	2184 1043 1570 1128 2127 1158 1252 760 1041 422 8174 4505
Twenty-Ninth District	William G. Shaughnessy of Woburn Democrat	Thirty-Second District	Nils L. Nordberg of Reading Republican
MELROSE: Ward 3, Precinct 1 "3, "2 Ward 5, Precinct 1 Stoneham: Precinct 6 WOBURN: Ward 2, Precinct 1 "2 Ward 4 Ward 5 Totals	563 590 662 1308 874 844 1541 1221 7603	Reading: Precinct 1 " 3 " 4 " 5 " 6 " 7 " 8 Totals	1203 1151 1151 1255 1107 1281 1362 1230 9708

Middlesex County -- Continued




Middlesex County -- Continued

Thirty-Ninth District	Michael J. Rea, Jr. of Billerica Democrat Doroty M. Winn of Billerica Independent	Forty-Second District	Nickolas Lambros of Dracut Democrat Sheila Richardson of Dracut Republican	Raymond N. Clermont of Dracut Independent
Billerica: Precinct 1 * 2 * 3 * 4 * 5 * 6 * 8 * 8 * 8 * 13 Totals	557 424 594 331 1004 279 604 342 655 309 474 275 691 350 688 194 766 385 6033 2889	Dracut: Precinct 1 2 3 4 5 Tyngsborough Totals	1233 428 1353 433 1613 724 600 208 837 258 956 659 6592 2710	310 319 520 229 294 473 2145
Fortieth District	Genevra R. Counihan of Concord Democrat Mary Jane McGlennon of Concord Republican	Forty-Third District Chelmsford: Precinct 1		Bruce N. Freeman of Chelmsford Republican
Carlisle Concord: Precinct 1 " 2 " 4 " 5 " 5 Sudbury: Precinct 1 Totals	E CA E Ca 836 821 706 726 873 689 726 533 714 755 649 799 5981 5499	" 3 " 6 " 9 " 10 " 12		1415 1463 1101 926 913 1452 1280 9791
Forty-First District	of Texksbury Id Texksbury Independent Frank A. Antonelli Of Texksbury Democrat	Forty-Fourth District		Leo J. Farley, Jr. of Lowell Democrat
Tewksbury: Precinct 1 , 2 , 3 Totals	2425 1306 1924 1105 2389 926 6738 3337	" 1, " 4 Ward 5, Precinct 2 " 5, " 3 " 5, " 4 Ward 9, Precinct 1 " 9, " 2 " 9, " 3 Totals		780 941 611 807 528 8830


Middlesex County - Continued


Forty-Fifth District Chelmsford: Precinct 2 LOWELL: Ward 6 Precinct 1		Philip L. Shea of Lowell Democrat	Forty-Eighth District	William Charles Mullin of Maynard Democrat	John H. Loring of Acton Republican
Ward 6, Precinct 1 "6, " 2 6, " 3 "6, " 4 "6, " 5 Ward 8, Precinct 2 " 8, " 4 Totals	ly in the second s	919 832 483 757 944 756 1255 1298 8941	Acton: Precinct 1 "2 "3 Maynard: Precinct 1 "2 "3 Maynard: Precinct 1 "4 Totals	1300 913 957 681 794 783 627 6055	2036 1307 1713 427 444 430 351 6708
Forty-Sixth District	Robert B. Kennedy of Lowell Democrat	Anna F. Martin of Lowell Independent			
LOWELL: Ward 2, Precinct 2	435 120 520 252 482 413 458 455	152 52 231 75 152 156 165 253 353 153 275 220 61 224	Forty-Ninth District	Felix R. Perrault of Westford Democrat	Paul J. Tiernan of Littleton Independent
Ward 4, Precinct 3 Ward 5, Precinct 1 Ward 7, Precinct 1 "7," 2 "7," 3 "7," 4 Ward 8, Precinct 1 Totals	435 586 552 418 535 408 280 600 6514	253 353 153 275 220 61 224 2707	Ayer Littleton: Precinct 1 "2 Westford: Precinct 1 "2 "3 "4	1501 692 642 970 1080 1013 1062	604 941 901 647 277 440 332
Forty-Seventh District		Edward A. LeLacheur of Lowell Democrat	Totals	 6960	4142
Chelmsford: Precinct 4		573 847 435 235 630	Fiftieth District	Bruce E. Wetherbee of Pepperell Democrat	John D. Shattuck of Pepperell Republican
" 4, " 4, " 4, " 4, " 4, " 4, " 4, " 4,		630 1054 320 354 386 258 547 279 973 818 7709	Ashby Dunstable Groton Perperell: Precinct A "B Shirley Townsend Totals	602 394 1575 951 945 1178 1569 7214	460 333 993 573 364 413 778 3914

Middlesex County - Continued

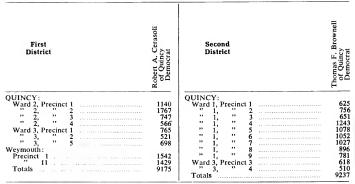


Middlesex County - Continued









Norfolk County - Continued

Third District	Michael W. Morrissey of Quincy Democrat	Jens E. Thornton of Quincy Republican	Alley E. McInnis, Jr. of Quincy Independent	Fourth District	James A. Sheets of Quincy Democrat
QUINCY: Ward 5, Precinct 4 6, 7, 8, 9 Ward 6, Precinct 2 Ward 1, Precinct 2 "1, 4 1, 7 1, 7 1, 7 1, 7 1, 7 1, 7 1, 7 1, 7	620 707 576 584 579 814 889 1010 760 406 6945	131 91 102 72 64 92 94 206 96 41 989	66 64 59 64 56 85 62 291 85 25 857	QUINCY: Ward 4, Precinct 1 , 4, 2 , 4, 3 Ward 5, Precinct 1 , 5, 2 , 5, 3 , 5, 6 , 7, 7 Ward 6, Precinct 8 Ward 6, Precinct 8 Totals	1025 869 1299 1007 872 838 1007 1212 881 733 547 10290

Fifth District	Robert D. Bresnahan of Weymouth Republican	Mark Fitzsimmons of Weymouth Democrat	Kenneth W. Heger, Jr. of Weymouth Independent	Milton I. Sobol of Weymouth Independent	Wilbur G. Tirrell of Weymouth Independent
Weymouth: Precinct 4	293	1567	207	62	450
" 5	287	1154	140	60	392
" 7 · · · · · · · · · · · · · · ·	331	1574	194	69	374
	363	1403	151	120	649
	186	994	87	25	222
Totals	1460	6692	779	336	2087

Sixth District	Robert B. Ambler of Weymouth Democrat	Seventh District	Elizabeth N. Metayer of Braintree Democrat
Weymouth: Precinct 2 " 3	1467 1336 1388 2370 1124 7685	Braintree: Precinct 1 " 3 " 4 " 5 " 6 " 7 " 8 " 11 Totals	1148 1158 1206 1232 1420 1536 1385 1206 10291

Norfolk County - Continued

Eighth District	Andrew H. Card, Jr. of Holbrook Republican	Frank w. McGaughey of Holbrook Democrat	Twelfth District			John B. Galvin of Canton Democrat	Albert J. Norton of Canton Republican
Braintree: Precinct 2 "9 "10 "12 Holbrook:	723 1136 1254 1224	309 532 487 329	Canton: Precinct 1 "2" "3" Randolph:	· · ·		1631 1542 1038 1435	697 769 1026 861
Precinct 1	927 887 866 955	467 416 459 429	Precinct 4 Totals			1564 7210	658 4011
" 4 Totals Ninth District	955 7972	M. Joseph Manning of Milton Democrat	Thirteenth District		Robert F. X. Casey of Dedham Democrat	Deborah R. Cochran of Dcdham Republican	Paul Hayward of Dedham Independent
Milton: Precinct 1 "2"4 "54 "58"6 "6"7 Totals	 · · · · · · · · · · · · · · · · · · ·	of jo W 1773 1439 1285 1616	Dedham: Precinct 1 " 3 " 4 " 5 " 6 Totals	· ······ ·····	555 1283 1218 1832 749 5637	1185 568 1009 1153 364 4279	144 173 227 404 110 1058
Tenth		1362 2027 1435 10937	Fourteenth District			Robert F. Larkin, Jr. of Needham Democrat	E. Loretta Reynolds of Needham Republican
District Randolph: Precinct 1 " 2 " 3 " 5 " 6	 Joseph J. Semensi of Randolph Democrat	Alexander E.] Alexander E.] of Randolph 868 2865 2865 2865 2865 2865 2865 2865				1022 1167 977 749 669 669 605 842 6700	479 749 1041 1154 581 560 621 701 5886
Totals Eleventh District	8014	of Stoughton Democrat	Fifteenth District			David J. Daly of Wellesley Democrat	Royall H. Switzler of Wellesley Republican
Stoughton: Precinct 1 "2" 3 "4 "5" 6 Totals		1274 1083 1189 1359 1032 2066 8003	" F " G			483 431 1004 380 283 884 910 908 5283	555 882 1062 931 868 958 943 977 7176

Norfolk County - Continued

		JIK COUII		
Sixteenth District	Charles W. Long of Dover Republican	Scott F. McDermott of Westwood Democrat	Winteenth District Democration	Deborah Webber Segal of Sharon Republican
Dover Needham: Precinct D Westwood: Precinct Precinct 3 Totals	2127 1099 1196 1035 1352 6809	522 746 937 1509 1343 5057	Foxborough: 1075 Precinct 1 1075 2 1041 Sharon: 1086 Precinct 1 1308 2 1305 3 143 1308 3 143 3 4 1279 Totals	405 290 395 463 486 373 381 2793
Seventeenth District		Gregory W. Sullivan of Norwood Democrat	Twentieth District	James Segel of Brookline Democrat
Norwood: Precinct A "B" "E" "E" Totals		2126 2214 2366 1883 1738 10327	Brookline: Precinct 7 " 10 " 12 " 13 " 14 " 15 " 16 Totals	1157 1178 1151 1196 1113 1344 1484 8623
Eighteenth District	Alan Paul Danovitch of Walpole Republican	Francis H. Woodward of Walpole Democrat	Twenty-First District	John A. Businger of Brookline Democrat
Norwood: Precinct C Walpole: Precinct 1 " 2 " 3 " 4 " 5 " 7 Totals	1048 604 602 497 553 549 503 507 4863	1446 610 715 598 989 687 739 734 6518	Brookline: Precinct 1	900 1174 1216 1061 1168 1182 1097 7798

Norfolk County — Concluded

Twenty-Second District	Philip Frank Filosa of Wrentham Democrat	Bradford H. Johnson of Mansfield Republican	Twenty-Third District Continued	Donat J. Laplante of Bellingham Democrat	Rozalia Hidy of Medway Republican
Foxborough: Precinct 4	846	733	Blackstone: Precinct 2	458	289
Mansfield: Precinct 1	843	1002	Medway: Precinct 1	682	964
Plainville 2	965 1417	714 993	Totals	946 5787	992 4397
Wrentham: Precinct 1	690	327			
" 2 Totals	1121 5882	577 4346			
Twenty-Third District	onat J. Laplante of Bellingham Democrat	Rozalia Hidy of Medway Republican	Twenty-Fourth District	Charles F. McNally of Franklin Democrat	Grace L. Rosa of Franklin Republican
	Donat J of Be Demc	Rozali of M Rep	Franklin: Precinct 1 "2"	841 953 921	692 717 534
Bellingham: Precinct 1	1616	1063	" <u>4</u> " <u>5</u>	860 704	553 568
" ² 3	500 1585	411 678	Norfolk	1075 5354	1094 4158

Plymouth County


First District	William J. Robinson of Hull Republican	Caroline J. Stouffer of Hingham Democrat	George J. Buttrick of Hinghatt Independent	Second District	William J. Flynn, Jr. of Hanover Democrat
Hingham: Precinct 1	386 464 438	707 625 567 588	467 574 470 746	Hanover: Precinct 1	1290 1318 1316
Hull: Precinct 1	652 453	731	300	Precinct 4	1253 1064
", 2 3 Totals	508 447 3348	777 671 4666	352 322 3231	Rockland: Precinct 2 Totals	2178 8419

Plymouth County --- Continued

Third District	John W. Carroll of Scituate Democrat	Mary Jeanette Murray of Cohasset Republican	Sixth District		Alfred Almeida of Plymouth Democrat
Cohasset: Precinct 1 " 2 " 2 " 2 " 2 " 2 " 2 " 3 " 4 " 5 " 7 Totals	710 523 583 624 609 636 708 819 651 5863	1474 1329 649 741 581 486 602 500 490 6852	Bourne: Precinct 1 Pyrouth: Precinct 1 "2 "4 "5 "6 "7 Totals		719 1135 1001 930 1273 1138 1507 1237 8940
Fourth District	Paul F. X. Moriarty of Abington Democrat	Robert J. Lawson of Abington Republican	Seventh District	Raymond D. Cardoza of Wareham Democrat	Charles N. Decas of Wareham Republican
Abington: Preçinct 1 Rockland: Precinct 1 Totals	1847 2111 2399 6357	887 959 927 2773	Carver Marion Matiapoisett Wareham: Precinct 1 " 2 " 3 Totals	993 708 1074 1229 1166 1228 6398	901 1215 1673 1604 601 989 6983
Fifth District	Robert W. Gillette of Pembroke Republican	Ellis W. Flynn of Pembroke Democrat	Eighth District	Peter Y. Flynn of Bridgewater Democrat	Edward H. Silva of Bridgewater Independent
Duxbury: Precinct 2 Previnct 1 Previnct 1 Pembroke: Precinct 1 "2 "3 Totals	1355 822 928 775 863 1161 891 6795	461 654 774 607 634 901 682 4713	Bridgewater: Precinct 1 " 2 " 3 Halifax Ravnham: Precinct 1 Precinct 2 Totals	1312 1409 1346 1008 1627 1907 1060 9669	238 289 229 184 621 355 189 2105

Plymouth County --- Continued

				-
Ninth District	Robert S. Teahan of Whitman Democrat	Patrick Lynch of E. Bridgewater Republican	Twelfth District	Mark E. Lawton of Brockton Democrat
E. Bridgewater: Precinct 1 2 2 Whitman: Precinct 1 2 3 4 Totals	875 703 941 1126 1343 1170 1133 7291	382 450 531 257 288 266 257 2431	BROCKTON: Ward 1, Precinct A 1,, B 1,, C Ward 2, Precinct A Ward 4, Precinct A Ward 5, Precinct A Ward 5, Precinct A Totals	430 633 902 869 735 207 373 521 824 365 462 976 7297
Tenth District Norwell:	Philip W. Johnston of Marshfield Democrat	Natalie I. Leonardi of Marshfield Independent	Thirteenth District	Michael C. Creedon of Brockton Democrat
Precinct 1 " 3 Marshfeld: Precinct 1 " 3 " 4 Totals	749 882 738 1258 1686 1531 1491 8335	359 516 441 697 802 594 623 4032	BROCKTON: Ward 4, Precinct B " 4, " C Ward 5, Precinct B " 5, " C Ward 6, Precinct B " 6, " E Totals	55 838 1307 909 655 1146 1687 1243 7785
Eleventh District Duxbury:	Gary D. Jones of Middleborough Democrat	Stanley E. Barnicoat of Middleborough Republican	Fourteenth uotypeoug District Uotypeoug Uotypeoug	Dik R. Ostlund of Brockton Republican
Precinct 1 Kingston: Precinct 1 Middleborough: Precinct 1 """"""""""""""""""""""""""""""""""""	706 1129 852 193 797 377 836 836	1083 490 629 319 985 511 962 578 367 507	BROCKTON: 927 Ward 1, Precinct F 927 "3, Precinct A 374 "3, " B 419 "3, " C 555 "3, " D 631 "3, " E 1211	387 212 330 553 704 658
" 5 Plympton Rochester Totals	451 410 551 6302	578 367 507 6431	W. Bridgewater: 783 Precinct 1 787 Totals 5687	720 792 4356



	Suffoll	< County		
First District	Emanuel Gus Serra of Boston Democrat	Third District	O. Roland Orlandi of Boston Democrat	
BOSTON: Ward 1, Precinct 2 " 1, " 3 " 1, " 4 " 1, " 5 " 1, " 6 " 1, " 10 " 1, " 11 " 1, " 13 " 1, " 14 Totals	493 551 382 548 505 535 788 953 520 520 5275	BOSTON: Ward 3, Precinct 1 "3, "2 "3, "4 "3, "5 "3, "6 "3, "6 "3, "7 "3, "8 Ward 8, Precinct 1 Totals	697 504 559 586 651 743 358 278 167 4543	
Second District	Dennis J. Kearney of Boston Democratic Joseph P. Connolly of Boston Independent	Fourth District	Melvin H. King of Boston Democrat	
BOSTON: Ward 1. Precinct 7 1	$\begin{array}{cccccccccccccccccccccccccccccccccccc$	BOSTON: Ward 4, Precinct 1 " 4, " 2 " 4, " 3 " 4, " 4 " 4, " 5 " 4, " 5 " 4, " 5 " 4, " 7 " 4, " 8 Ward 9, Precinct 1 Totals	$\begin{array}{r} 424\\ 583\\ 420\\ 425\\ 362\\ 369\\ 400\\ 252\\ 213\\ 234\\ 3682\end{array}$	

Plymouth County -- Continued

Suffolk County - Continued

Fifth District	Barney Frank of Boston Democrat	Hedda Christiani of Boston Republican	Eighth District			Michael F. Flaherty of Boston Democrat
BOSTON: Ward 5, Precinct 1 "5, "3 "5, "4 "5, "5 "5, "6 "5, "7 "5, "7 Totals	872 918 764 948 721 961 909 6093	132 298 170 292 219 251 242 1604				346 467 448 453 487 695 736 708 820 854 6014
Sixth District	Elaine Noble of Boston Democrat	Victor Naum Themo of Boston Independent	Ninth District	Doris Bunte of Boston Democrat	Thomas Wheaton of Boston Republican	Quizella T. Henderson of Boston Independent
BOSTON: Ward 4, Precinct 10 Ward 5, Precinct 2 "5, "10 Ward 21, Precinct 1 "21, "2 Totals	355 733 1015 579 504 257 3443	89 199 154 247 131 47 867	BOSTON: Ward 8, Precinct 7 Ward 12, Precinct 1 "12, "2 "12, "3 "12, "4 "12, "5 "12, "6 "12, "7 "12, "8 "12, "8 "12, "8 "12, "8 "12, "8	181 421 753 359 361 355 340 660 306 413 4149	10 27 34 12 9 8 12 20 14 11 157	32 34 39 13 15 13 23 31 12 18 230
Seventh District		Raymond L. Flynn of Boston Democrat	Tenth District		Mary H. Goode of Boston Democrat	Leon N. Rock of Boston Independent
BOSTON: Ward 7, Precinct 1 " 7 " 2 " 7 " 3 " 7 " 5 " 7 " 5 " 7 " 6 " 7 " 7 " 7 " 7 " 7 " 7 " 7 " 8 " 7 " 9 " 7 " 10 Ward 13, Precinct 7 Totals		853 891 1154 588 668 759 448 574 362 520 6817	" 8, " 5 " 8, " 6 Ward 9, Precinct 2 " 9, " 3 " 9, " 4 " 9, " 5 Ward 11, Precinct 1 " 11, " 2		157 117 100 151 97 220 386 173 332 152 229 2114	122 160 103 59 17 176 411 157 171 60 185 1621