. •s. •s. •s.

#### Norfolk County - Continued

		JIK COUII		
Sixteenth District	Charles W. Long of Dover Republican	Scott F. McDermott of Westwood Democrat	Winteenth District Democration	Deborah Webber Segal of Sharon Republican
Dover Needham: Precinct D Westwood: Precinct Precinct 3 Totals	2127 1099 1196 1035 1352 6809	522 746 937 1509 1343 5057	Foxborough:      1075        Precinct 1      1075        2      1041        Sharon:      1086        Precinct 1      1308         2         1305         3         143         1308         3         143         3         4        1279      Totals	405 290 395 463 486 373 381 2793
Seventeenth District		Gregory W. Sullivan of Norwood Democrat	Twentieth District	James Segel of Brookline Democrat
Norwood: Precinct A "B" "E" "E" Totals		2126 2214 2366 1883 1738 10327	Brookline: Precinct 7 " 10 " 12 " 13 " 14 " 15 " 16 Totals	1157 1178 1151 1196 1113 1344 1484 8623
Eighteenth District	Alan Paul Danovitch of Walpole Republican	Francis H. Woodward of Walpole Democrat	Twenty-First District	John A. Businger of Brookline Democrat
Norwood: Precinct C Walpole: Precinct 1 " 2 " 3 " 4 " 5 " 7 Totals	1048 604 602 497 553 549 503 507 4863	1446 610 715 598 989 687 739 734 6518	Brookline: Precinct 1	900 1174 1216 1061 1168 1182 1097 7798

Norfolk County — Concluded

Twenty-Second District	Philip Frank Filosa of Wrentham Democrat	Bradford H. Johnson of Mansfield Republican	Twenty-Third District Continued	Donat J. Laplante of Bellingham Democrat	Rozalia Hidy of Medway Republican
Foxborough: Precinct 4	846	733	Blackstone: Precinct 2	458	289
Mansfield: Precinct 1	843	1002	Medway: Precinct 1	682	964
Plainville 2	965 1417	714 993	Totals	946 5787	992 4397
Wrentham: Precinct 1	690	327			
" 2 Totals	1121 5882	577 4346			
Twenty-Third District	onat J. Laplante of Bellingham Democrat	Rozalia Hidy of Medway Republican	Twenty-Fourth District	Charles F. McNally of Franklin Democrat	Grace L. Rosa of Franklin Republican
	Donat J of Be Demc	Rozali of M Rep	Franklin: Precinct 1 "2"	841 953 921	692 717 534
Bellingham: Precinct 1	1616	1063	" <u>4</u> " <u>5</u>	860 704	553 568
" <sup>2</sup> 3	500 1585	411 678	Norfolk	1075 5354	1094 4158

#### **Plymouth County**


First District	William J. Robinson of Hull Republican	Caroline J. Stouffer of Hingham Democrat	George J. Buttrick of Hinghatt Independent	Second District	William J. Flynn, Jr. of Hanover Democrat
Hingham: Precinct 1	386 464 438	707 625 567 588	467 574 470 746	Hanover: Precinct 1	1290 1318 1316
Hull: Precinct 1	652 453	731	300	Precinct 4	1253 1064
", 2 3 Totals	508 447 3348	777 671 4666	352 322 3231	Rockland: Precinct 2 Totals	2178 8419

#### Plymouth County --- Continued

Third District	John W. Carroll of Scituate Democrat	Mary Jeanette Murray of Cohasset Republican	Sixth District		Alfred Almeida of Plymouth Democrat
Cohasset: Precinct 1 " 2 " 2 " 2 " 2 " 2 " 2 " 3 " 4 " 5 " 7 Totals	710 523 583 624 609 636 708 819 651 5863	1474 1329 649 741 581 486 602 500 490 6852	Bourne: Precinct 1 Pyrouth: Precinct 1 "2 "4 "5 "6 "7 Totals		719 1135 1001 930 1273 1138 1507 1237 8940
Fourth District	Paul F. X. Moriarty of Abington Democrat	Robert J. Lawson of Abington Republican	Seventh District	Raymond D. Cardoza of Wareham Democrat	Charles N. Decas of Wareham Republican
Abington: Preçinct 1 Rockland: Precinct 1 Totals	1847 2111 2399 6357	887 959 927 2773	Carver Marion Matiapoisett Wareham: Precinct 1 " 2 " 3 Totals	993 708 1074 1229 1166 1228 6398	901 1215 1673 1604 601 989 6983
Fifth District	Robert W. Gillette of Pembroke Republican	Ellis W. Flynn of Pembroke Democrat	Eighth District	Peter Y. Flynn of Bridgewater Democrat	Edward H. Silva of Bridgewater Independent
Duxbury: Precinct 2 Previnct 1 Previnct 1 Pembroke: Precinct 1 "2 "3 Totals	1355 822 928 775 863 1161 891 6795	461 654 774 607 634 901 682 4713	Bridgewater:        Precinct 1        " 2        " 3        Halifax        Ravnham:        Precinct 1        Precinct 2        Totals	1312 1409 1346 1008 1627 1907 1060 9669	238 289 229 184 621 355 189 2105


Plymouth County --- Continued

				-
Ninth District	Robert S. Teahan of Whitman Democrat	Patrick Lynch of E. Bridgewater Republican	Twelfth District	Mark E. Lawton of Brockton Democrat
E. Bridgewater: Precinct 1 2 2 Whitman: Precinct 1 2 3 4 Totals	875 703 941 1126 1343 1170 1133 7291	382 450 531 257 288 266 257 2431	BROCKTON:        Ward 1, Precinct A        1,, B        1,, C        Ward 2, Precinct A        Ward 4, Precinct A        Ward 5, Precinct A        Ward 5, Precinct A        Totals	430 633 902 869 735 207 373 521 824 365 462 976 7297
Tenth District Norwell:	Philip W. Johnston of Marshfield Democrat	Natalie I. Leonardi of Marshfield Independent	Thirteenth District	Michael C. Creedon of Brockton Democrat
Precinct 1 " 3 Marshfeld: Precinct 1 " 3 " 4 Totals	749 882 738 1258 1686 1531 1491 8335	359 516 441 697 802 594 623 4032	BROCKTON: Ward 4, Precinct B " 4, " C Ward 5, Precinct B " 5, " C Ward 6, Precinct B " 6, " E Totals	55 838 1307 909 655 1146 1687 1243 7785
Eleventh District Duxbury:	Gary D. Jones of Middleborough Democrat	Stanley E. Barnicoat of Middleborough Republican	Fourteenth uotypeoug District Uotypeoug Uotypeoug	Dik R. Ostlund of Brockton Republican
Precinct 1 Kingston: Precinct 1 Middleborough: Precinct 1 """"""""""""""""""""""""""""""""""""	706 1129 852 193 797 377 836	1083 490 629 319 985 511 962 578 367 507	BROCKTON:      927        Ward 1, Precinct F      927        "3, Precinct A      374        "3, " B      419        "3, " C      555        "3, " D      631        "3, " E      1211	387 212 330 553 704 658
" 5 Plympton Rochester Totals	451 410 551 6302	578 367 507 6431	W. Bridgewater:      783        Precinct 1      787        Totals      5687	720 792 4356



	Suffoll	< County	
First District	Emanuel Gus Serra of Boston Democrat	Third District	O. Roland Orlandi of Boston Democrat
BOSTON: Ward 1, Precinct 2 " 1, " 3 " 1, " 4 " 1, " 5 " 1, " 6 " 1, " 10 " 1, " 11 " 1, " 13 " 1, " 14 Totals	493 551 382 548 505 535 788 953 520 520 5275	BOSTON: Ward 3, Precinct 1 "3, "2 "3, "4 "3, "5 "3, "6 "3, "6 "3, "7 "3, "8 Ward 8, Precinct 1 Totals	697 504 559 586 651 743 358 278 167 4543
Second District	Dennis J. Kearney of Boston Democratic Joseph P. Connolly of Boston Independent	Fourth District	Melvin H. King of Boston Democrat
BOSTON: Ward 1. Precinct 7 1	$\begin{array}{cccccccccccccccccccccccccccccccccccc$	BOSTON: Ward 4, Precinct 1 " 4, " 2 " 4, " 3 " 4, " 4 " 4, " 5 " 4, " 5 " 4, " 5 " 4, " 7 " 4, " 8 Ward 9, Precinct 1 Totals	$\begin{array}{r} 424\\ 583\\ 420\\ 425\\ 362\\ 369\\ 400\\ 252\\ 213\\ 234\\ 3682\end{array}$

Suffolk County - Continued



Suffolk County -- Continued

Eleventh District	Kevin W. Fitzgerald of Boston Democrat	Twelfth District	Richard L. Walsh of Boston Democrat	Kathleen C. Neumeyer of Boston Independent	Robert J. Watson of Boston Independent
BOSTON:      Ward 10, Precinct 1      "10, "2      "10, "3      "10, "4      "10, "5      "10, "6      "10, "7      "10, "8      "10, "8      "10, "7      "10, "8      "10, "8      "10, "8      "10, "8      "10, "8      "10, "8      "10, "8      "10, "9      Totals	137 379 439 253 415 162 149 256 609 2799	BOSTON: Ward 11, Precinct 9 "11," 10 Ward 19, Precinct 1 "19," 2 "19," 3 "19," 5 "19," 8 "19," 9 "19," 9 "19," 10 "19," 11 "19," 11 "19," 13 Totals	398 522 326 966 250 402 484 383 566 335 420 274 5326	21 61 48 52 38 51 28 32 46 43 25 40 485	86 88 134 330 134 131 75 87 306 183 186 199 1939

Thirteenth District			James J. Craven of Boston Democrat	Alfred E. Geigis of Boston Republican	Arthur T. Craffey, Jr. of Boston Independent	Michael J. Farley of Boston Independent	James A. Lindsey of Boston of Independent
BOSTON:      "      4        "      11, "      5        "      11, "      5        "      11, "      6        "      11, "      7        "      11, "      7        "      11, "      7        "      11, "      7        "      11, "      7        "      11, "      7        "      11, "      7        "      11, "      7        "      11, "      7        "      11, "      7        "      11, "      7        "      11, "      7        "      11, "      7        "      11, "      7        "      19, "      7        Totals			204 321 325 229 278 409 327 417 601 3111	5 21 40 11 25 23 26 48 18 217	13 29 15 21 23 17 40 43 57 258	13 5 18 7 10 9 13 13 9 97	123 68 120 94 190 212 217 269 192 1485
Fourteenth District	Richard F. Finnigan of Boston Democrat		teenth istrict				Royal J. Bolling, Jr. of Boston Democrat
BOSTON: Ward 13, Precinct 1 13, " 2 " 13, " 3 " 13, " 5 " 13, " 5 " 13, " 6 " 13, " 6 " 13, " 8 " 13, " 8 " 13, " 8 " 13, " 10 Totals	74 53 79 76 176 444 557 506 1012 2977	>> >> >> >> >> >> >>	N: 14, Precii 14, " 14, " 14, " 14, " 14, " 14, " 14, " 17, Precir	4 5 10 12 13 14			416 227 210 229 141 176 282 238 1919

#### Suffolk County - Continued

Sixteenth District	Robert L. Fortes of Boston Democrat	Edward Brooks of Boston Independent	Nineteenth at A Structure	Charles Zibell of Boston Independent
BOSTON: Ward 14, Precinct 1 "14, "3 "14, "6 "14, "7 "14, "7 "14, "8 "14, "9 "14, "9 "14, "9 "14, "9 "14, "9 "14, "11 Ward 18, Precinct 2 "13, "14, "3 Totals	355 263 215 267 240 178 150 316 409 2393	311 176 148 137 139 101 124 193 173 1502	BOSTON:      631        Ward 16, Precinct      748        "16, "      748        "16, "      750        "16, "      750        "16, "      760        Ward 17, Precinct      712        "17, "      8      221        "17, "      9      432        "17, "      11      238        Totals      4829	44 75 48 47 50 18 24 46 43 29 424
Seventeenth District		Daniel F. Pokaski of Boston Democrat	Twentieth District	Brian J. Donnelly of Boston Democrat
		342 312 273 587 348 270 480 305 505 222 3644	BOSTON:        Ward 17, Precinct      4        17, 12	870 341 563 496 666 484 540 443 359 935 5697
Eighteenth District		John J. Finnegan of Boston Democrat	Michael Paul Fceney of Boston Democrat Democrat of Boston for Boston for Boston Independent	M. Jacqueline Stanton of Boston Independent
" 16, " 11		374 338 599 599 836 646 721 639 330 53 5135	$\begin{tabular}{ c c c c c c c c c c c c c c c c c c c$	230 307 104 115 170 366 240 182 378 2092

Suffolk County - Continued

Twenty-Second District	Angelo M. Scaccia of Boston Democrat	Twenty-Fifth District	Norman S. Weinberg of Boston Democrat
BOSTON: Ward 18, Precinct 9 * 18, * 10 * 18, * 11 * 18, * 11 * 18, * 12 * 18, * 19 * 18, * 20 Ward 20, Precinct 2 Totals	461 870 424 701 923 1053 562 528 5522	BOSTON: Ward 21, Precinct 7 21, " 18 21, " 10 21, " 12 21, " 13 21, " 14 21, " 15 Brookline: Precinct 9 11 Totals	449 484 468 463 687 321 398 475 1240 1175 6160
Twenty-Third District	Charles Robert Doyle of Boston Democrat	Twenty-Sixth District Democratic Democratic	David M. McCartan of Boston Independent
BOSTON: Ward 20, Precinct 3 20, " 9 20, " 9 20, " 9 20, " 10 20, " 11 20, " 11 20, " 14 20, " 14 20, " 14 20, " 15 20, " 16 " 20, " 18 Totals	716 585 668 868 449 586 625 842 1025 521 6885	BOSTON:      -        Ward 21, Precinct 6      404        "21, "9      439        "21, "11      401        Ward 22, Precinct 3      693        "22, "6      422        "22, "8      490        "22, "9      474        "22, "9      474        Totals      412	222 330 348 339 336 190 422 305 318 2810
Twenty-Fourth District	Michael Joseph Connolly of Boston Democrat	Twenty-Seventh District	William Francis Galvin of Boston Democrat
BOSTON: Ward 20, Precinct 1 " 20, " 4 " 20, " 5 " 20, " 5 " 20, " 7 " 20, " 7 " 20, " 7 " 20, " 17 " 20, " 17 " 20, " 17 " 20, " 20 Dedham: Precinct 2 Totals	648 506 740 793 582 518 930 584 794 1635 7730	BOSTON: Ward 21, Precinct 3 " 21, " 5 Ward 22, Precinct 1 " 22, " 5 " 22, " 7 " 22, " 11 " 22, " 12 " 22, " 12 " 22, " 13 Totals	437 349 358 704 524 427 695 541 613 483 5131

Suffolk	Count	y — Concluded
---------	-------	---------------

Twenty-Eighth District	Angelo R. Cataldo of Revere Democrat	Barbara Burke Clinton of Revere Republican	G. Eugene Giangregorio of Revere Independent	Thirtieth District	Alfred E. Saggese, Jr. of Winthrop Democrat
REVERE: Ward 2, Precinct 1 " 2, " 3 " 2, " 4 Ward 3, Precinct 1 " 3, " 3 Ward 4, Precinct 3 " 4 Ward 5, Precinct 1 " 5, " 4 " 5, " 5 Totals	477 374 545 546 1220 850 626 469 753 624 300 385 434 440 8043	106 62 98 97 147 98 54 68 99 230 101 60 66 99 99 1385	43 33 39 47 121 87 44 95 118 7 27 35 47 57 850	BOSTON: Ward I, Precinct 1 Winthrop: Precinct 1 " 2 " 3A " 3A " 4 " 5 Totals	1704 1322 1272 479 1440
Twenty-Ninth District		Francis D. Doris of Revere Democrat	Marcia E. DiRocco of Revere Republican	2	Democrat Doris Waxman of Chelsea Independent
" 1, " 4 Ward 4, Precinct 1 " 4, " 2 Ward 6, Precinct 1 " 6, " 2 " 6, " 3		795 891 621 665 438 850 768 565 1167 1143 368 8271	146 106 149 135 92 158 212 139 345 286 105 1873	CHELSEA:      94        Ward 1, Precinct 1      94        Ward 2, Precinct 1      621        Ward 4, Precinct 1      125:        Ward 5, Precinct 1      107        Ward 5, Precinct 1      744        "Totals      7014	212 95 72 209 139 149 212

Worcester County

First District	H. Thomas Colo of Athol Democrat	Dwight K. Stowell, Jr. of Royalston Republican	First District Concluded	H. Thomas Colo of Royalston Republican	Dwight K. Stowell, Jr. of Athol Democrat
Athol: Precinct 1	503	418	Petersham Phillipston	350 237	236 170
2	411	357	Rovalston:		
" 3	571	245	Precinct 1	100	144
" 4	439	336	" 2	117	74
" 5	491	342	Shutesbury	212	180
" 6	383	247	Winchendon:		
Leverett	325	251	Precinct 1	672	335
New Salem	196	139	Precinct 2	1192	503
Pelham	275	205	Totals	6474	4182

Totals

#### Worcester County - Continued Jr. aul Quattrociocchi, Dennis J. Baker of Westminster Templeton Second of Templeto Republican District Democrat John F. Farland of Southbridge Democrat Fifth District Barre: 867 414 Precinct 1 123 2 Hardwick: 238 106 Precinct 1 Holland 519 106 55 36 274 134 234 23 479 128 Southbridge: ,, Precinct 1 978 Hubbardston 461 23 879 ,, New Braintree 168 950 ,, Oakham 226 4 1161 ... Rutland 1157 493 Ś 769 Templeton: Sturbridge 1912 Precinct 1 264 499 Totals 7168 301 247 109 214 ... 4 470 453 515 Westminster 1870 Totals 7413 3692 James Whitney of Dudley Harrington, Jr. Third Sixth of Holden Republican District of Dudley Democrat District Edward D. Ŕ Holden: Dudley: Precinct 1 1018 Precinct 1 1427 2 3 774 1112 1264 ź 1514 ,, Webster: ,, 4 1508 Precinct 1 ••• Ś 1456 1098 23 ,, LEOMINSTER: 1543 ., Ward 4, Precinct B 973 4 Princeton 845 Totals 8298 West Boylston: Precinct 1 1314 $\tilde{2}$ 1401 Totals 10157 Robert A. Pentecost Henry R. Grenier of Spencer Robert D. McNeil of Leicester Democrat Fourth Independent of Spencer District of Spencer Democrat Seventh District Brookfield 543 435 East Brookfield 444 410 Auburn: North Brookfield 964 924 Precinct 2 1278 739 Spencer: Precinct 1 969 483 Charlton 1817 2 962 629 Leicester: ,, ĩ 920 593 Precinct 1 855 Warren: 936 677 23 Precinct A ,, 641 429 420 725 156 521 ... 4 1014 West Brookfield 1408 Payton

6588

4580


Totals

8724

Worcester County -- Continued

Eighth District	Richard J. Dwinell of Millbury Democrat	Jay Mack Holbrook of Oxford Republican	Eleventh District	Leo R. Corazzini of Shrewsbury Democrat
Millbury: Precinct 1 " 2 " 4 " 5 Oxford: Precinct 1 " 3 Totals	1263 1054 818 739 595 864 741 673 6747	248 295 190 150 131 532 360 543 2449	Boylston Shrewsbury: Precinct 1 " 2 " 3 " 4 " 5 " 6 Totals	1325 1835 1139 1248 1089 2005 1722 10363
Ninth District	John R. Driscoll of Northbridge Republican	Francis O. Dudley of Sutton Democrat	Twelfth District	Thomas F. Fallon of Clinton Democrat
Grafton: Previnct 1 Previnct 1 "2 "3 Sutton: "3 Sutton: "3 Sutton: "3 Totals	1194 602 1494 1076 1375 622 313 257 6933	866 675 331 717 260 539 289 399 4076	Clinton: Precinct 1 2 3 4 LEOMINSTER: Ward 3, Precinct A 3, B Sterling . Totals	1062 1124 1419 1188 946 1323 1733 8795
Tenth District	Richard T. Moore of Hopedale Democrat	Merton A. Mowry of Douglas Republican	Thirteenth District	Angelo Picucci of Leominster Democrat
Blackstone:        Precinct 1        Douglas        Hopedale        Mendon        Millville        Uxbridge:        Precinct 1        "2        Totals	1733 851 1757 1003 609 1818 789 8560	347 842 440 406 196 883 389 3503	LEOMINSTER: Ward 1, Precinct A ", ", ", ", ", ", ", ", ", ", ", ", ", "	1266 1551 940 1154 1049 1450 1204 8614

#### Worcester County -- Continued



Worcester County --- Continued

Twentieth District Democrat	Alvin G. Goldsmith of Worcester Republican	Twenty-Third District	Chorles 1 Buffano	Charles J. Buttone of Worcester Democrat
WORCESTER:      745        "1"      768        "1"      768        "1"      689        "1"      610        "1"      561        "1"      758        "1"      758        "1"      758        "1"      758        "1"      758        "1"      758        "1"      745        "1"      758        "1"      745        "1"      758        "1"      745        "1"      745        "1"      758        "1"      758        "1"      745        "1"      758        "1"      745        "1"      747        "1"      747        "1"      747        "1"      747        "1"      747        "1"      747        "1"      747        "1"      747        "1"      747        "1"      747        "1"	260 333 518 328 444 210 315 433 159 383 282 3665	"4, "7 "4, "8 Ward 5, Precinct 1 "5, "2 "5, "3 "5, "5		867 725 507 805 727 912 723 950 726 677 7619
Twenty-First District	Robert J. Bohigian of Worcester Democrat	Twenty-Fourth Japan District offendation Unit offendation	Deborah J. Patterson of Worcester Republican	N. Bruce Clifford of Worcester Independent
WORCESTER:        Waid 2, Presinct 1        "2," 2        "2," 3        "2," 6        "2," 8        Ward 3, Precinct 1        "3," 2        "3," 3        "3," 4        Totals	658 702 636 637 168 727 525 462 805 612 5932	WORCESTER:      275        Ward & Precinct 1      275        Ward & Precinct 1      336        Ward 8, Precinct 1      330        "8, "2      496        "8, "3      414        "8, "3      414        "8, "5      443        Ward 10, Precinct 1      266        "10, "4      309        "10, "5      248        "10, "6      487        Totals      3562	161 175 121 279 129 189 529 311 135 653 2682	14 26 48 44 17 39 39 45 17 24 313
Twenty-Second District	Andrew Collaro of Worcester Democrat	Twenty-Fifth District	C. Vincent Shea of Worcester Democrat	Colwyn D. Callrey of Worcester Independent
WORCESTER: Ward 2, Precinct 5 "2, "7 Ward 3, Precinct 6 "3, "7 Ward 4, Precinct 2 "4, "4 Ward 5, Precinct 7 Ward 6, Precinct 7 Ward 6, Precinct 4 Totals	951 1296 710 1156 827 707 385 671 662 7365	Adouth:      9        Precinct 1      3        Ward 5, Precinct 4      4        Ward 6, Precinct 1      7        " 6, " 5      5        " 6, " 6      6        " 6, " 6      6        " 6, " 8      4        Ward 8, Precinct 4      7        " 6, " 8      8        Totals      8	1195 951 561 658 781 607 575 493 341 343 6505	676 501 164 210 213 211 204 262 205 198 2844

#### Worcester County - Concluded

Twenty-Sixth District	James A. Keefe, Jr. of Worcester Democrat	Twenty-Seventh District	Charles F. Engdahl of Worcester Democrat Robert C. Steinmetz of Auburn Republican
WORCESTER:        Ward 1, Precinct 3        Ward 7, Precinct 1        "9, "2        "9, "3        "9, "4        "9, "6        "9, "8        "9, "8        Ward 10, Precinct 2        "10, "7        "10, "7	767 501 772 638 503 821 748 644 762 335 357 461 7309	Auburn: Precinct 4 WORCESTER: Ward 7, Precinct 2 "7", "4 "7", "5 "7", "6 "7", "7", "8 Ward 8, Precinct 6 "7 Totals	717      880        540      183        506      290        524      230        657      148        852      311        486      140        733      238        6282      2930

#### Votes for Clerks of Courts

In the County of Barnstable			In the County of Berkshire — Concluded						
Cities and Towns	Barbara Holmes Neil of Barnstable Republican	All Others	Blanks	Total Votes Cast	Cities and Towns	Nelson A. Foot, Jr. of Pittsfield Republican	All Others	Blanks	Total Votes Cast
Barnstable Bourne Brewster Chatham Dennis Eastham Falmouth Harwich Mashpee Orleans Provincetown Sandwich Truro Wellfieet Yarmouth Totals	$\begin{array}{c} 11580\\ 3016\\ 2044\\ 3338\\ 5148\\ 1577\\ 8269\\ 4245\\ 1321\\ 2475\\ 1391\\ 2806\\ 600\\ 1041\\ 7399\\ 56250 \end{array}$	$  \begin{array}{c}    12 \\    - \\ $	3034 2071 592 663 1424 349 3175 860 483 588 760 821 185 385 2653 18043	14626 5087 2636 4001 6576 1927 11446 5105 1804 3063 2151 3627 785 1427 10052 74313	Becket Cheshire Clarksburg Dalton Egremont Florida Great Barrington Hancock Lancsborough Lenox Monterey Mt. Washington New Ashford New Marlborough NORTH A DAMS	284 1267 709 2821 498 280 1938 261 590 1027 1620 1726 312 51 92 396 6050		206 357 182 744 145 93 1299 77 167 344 1126 1236 103 7 12 132 2001	490 1625 892 3565 643 3237 339 757 1371 2746 2962 415 58 104 530 8052
In the County of Berkshire		Otis Peru	270 200	_	173 54	443 254			
Cities and Towns	Nelson A. Foot, Jr. of Pittsfield Republican	All Others	Blanks	Total Votes Cast	PITTSFIELD Richmond Sandy Savoy Sheffield Siockbridge Tvringham Washington West Stockbridge Williamstown Windsor Totals	17086 708 215 162 1035 1015 149 190 534 2851 238 49036		8634 148 86 49 287 419 37 49 191 943 62 20878	25721 857 301 211 1322 1434 186 239 725 3800 301 69929
Adams Alford	4286 175	=	1464 51	5750 226					

Total Votes Cast

12032

7729

#### Votes for Clerks of Courts --- Continued

#### In the County of Essex In the County of Bristol James Dennis Leary of Peabody Democratic William P. Grant Call River Cast Grant of Fall River Democratic Cities and Cities and Total Votes Towns Towns Others All Others anks Blanks Ψ $\overline{m}$ Amesbury Acushnet Andover ATTLEBORO BEVERLY Berkley 579 Boxford Dartmouth 7028 Danvers Dighton 3193 Essex Easton Georgetown GLOUCESTER Fairhaven FALL RIVER 517 Groveland Freetown 7 Hamilton Mansfield **HAVERHILL** NEW BEDFORD 1pswich N. Attleborough \_ $\frac{10}{2}$ LAWRENCE Norton 923 Raynham Lynnfield Rehoboth Manchester Seekonk Somerset Marblehead Merrimac Swansea TAUNTON Methuen Middleton Westport Nahant Totals Newbury NEWBURYPORT In the County of Dukes County 4232 North Andover PEABODY -Rockport Rowley J. SALEM Sollitto, . Bluffs Salisbury Saugus Votes Cast \_ Swampscott Cities and ican Topsfield Towns Wenham \_ of Oak Republic oak. Others West Newbury Totals Joseph Blanks Total ЧI 1356 123 74 Chilmark Edgartown 12 Gay Head Gosnold Oak Bluffs 338 Tisbury Tisbury 6 West Tisbury Totals In the County of Franklin

mas W. Merrigan Greenfield emocratic ohn R. Moseley of Montague Republican Total Votes Cast Cities and Thomas W. emocrat Towns Others anks John De Ψ ä Ashfield Bernardston 177 Buckland 45 772 Charlemont Colrain Conway Deerfield